≅Capacitec®

200 SERIES

Capteura® 200 Series Non-Contact Displacement Sensing System

Capteura 200 Series

New ultra stable, low noise, non-contact capacitive displacement measurement system

- New 220-SL dual channel ampliÿer card with a 2U, 55.5 x 100 mm size
- New 208 and 216 electronic racks are three times smaller than the previous generation
- ESD protected inputs



Capteura® 200 Series modular 8-channel design versus legacy 8-channel system



Model 208 (8-channel rack) with (2) 220-S amplifier , (2) 220-SL amplifiers and (1) 200 C-DAQ clock card with USB data acquisition

- Better than 100,000:1 resolution (20nm) with HPC-150E-A-L2-1-B sensor, 200Hz bandwidth and 2.5mm range (double the range of competitive systems)
- •12KHz bandwidth option available
- Extremely long cable length with a capacitive load of 1500 pF

Lab and field esting has confi med that the new Capteura 200 Series family has the industry best performance combining small sensor size and large displacement range with long cable lengths

200 Series Rack Specific tions

The Capteura 200 Series rack system combines two ampliÿers into each card slot allowing it to be twice as dense as most systems. Its small size allows for a smaller rack than the previous generation. The Capteura 200 Series is available in three different form factors powered by either 90-240VAC or 9-36VDC power input.

The 208 rack has 4 card slots for up to 8 channels and the 216 rack has 8 card slots for up to 16 channels. The rear panel of the 208 and 216 racks hold a single-ended BNC connector for each primary analog output plus one or two secondary 25-pin D-Sub connectors providing single ended or di° erential analog output.

The 200-ENC enclosure has a single card slot. This conÿguration allows two channels in a compact standalone system. The Capteura 220-S-ENC and 220-SL-ENC include the 220-S or 220-SL amplifier ca d in the 200-ENC enclosure option.

Channels	Enclosure	220-S 220-SL	220-C	220-CP
2	200-ENC	1	-	1
2-8	208	1-4	1	-
10-16	216	5-8	1	-



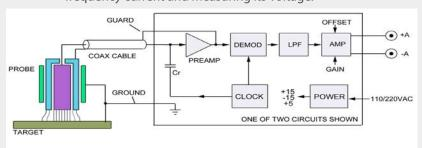
Capteura® Model 200-ENC dual channel enclosure with 220-S ampliÿer card



Capteura® 208 and 216 multichannel rack systems

Capacitance Measurement Technology

Capacitance sensing is based on two conductive objects in close proximity, where the capacitance between objects varies with the gap. Typically, one object is grounded. The other is connected to a high-impedance ampliyer that measures capacitance to ground by exciting it with a high-frequency current and measuring its voltage.



Capacitec supplies non-contact capacitive displacement probes to the Aerospace, Automotive, Coating/Printing/Photocopying, Extreme Environment, High Temperature/Cryogenic, and Power Generation markets worldwide.

Non-contact capacitive displacement and gap sensors are used in many critical applications like Aircraft Engine Rotor Eccentricity Realignment to maintain the perfect concentricity. This gap measurement is 0.075" (1.91mm) maximum with 20 feet of cable (6.10m).

Capacitec "V" series is the only family of catalogue parts for high temperature, non-contact displacement sensors with operation to 1600°F (870°C). The "V" series can also be exposed to a 2 tesla magnetic ÿeld along with 10⁷ RADS of radiation and extreme pressure.

System Speciÿcations

The Capteura 200 Series multi-channel capacitive ampliyer systems are conygured according to user-speciye needs and can be built in several di° erent conygurations.

200-ENC
208-ACU
208-DCU
208-DCU
216-ACU
216-DCU
216-DCU
220-S
Single card enclosure
8 Channel AC rack
16 Channel AC rack
16 Channel DC rack
Amplifier ca d

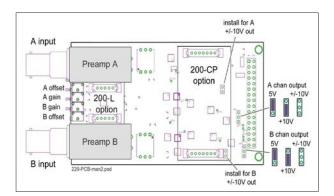
220-SL Amplifier ca d with LIN module220-SQ Amplifier ca d with quadrature output

• 200-C Oscillator card

• 200-CP Oscillator module / DC power converter

• 200-L LIN module

• 200-DAQ DAQ card (requires separate 200-CP)



220 amplifier ca d shown with optional LIN and Oscillator modules. The LIN module allows a typical 0.2% linearity

Model 220 Amplifier Specifi tions

Size		3.94" x 2.15" x 0.75" (100mm x 55mm x 19mm)
Bandwidth		200 Hz, 4 kHz, or 12 kHz frequencies (user specified
Range		Typically 2/3 sensor diameter
Temperature Stability		80 ppm/°C temperature coeffici t from 0 to 60°C
Low Noise, High Resolution		0.1nm measurement, HPC-150E-A-L2-1-B, 250 μm range, 200Hz
Linearity	Model 220-S	+/- 1% of full scale or better to 2/3 sensor diameter
	Model 220-SL	+/- 0.2% of full scale or better to 2/3 sensor diameter
ESD		20 kV electrostatic discharge to probe sensor, guard, or electronic rack
Power Consumption		10W for 8 channels, 20W for 16 channels
Input		BNC female connector
Extension Cable		Cable length change of ≤10 foot (3.05m) affects the output by less than 0.2% FS
Output		0-10 VDC, +/- 10 VDC, or 0-5 VDC (specify for calibration). Optional USB digital output
Output Type		Single-ended or differential outputs standard (specify for calibration)
Quadrature Output	Model 200-SQ	For material density studies



220-S Two-channel ampliÿer



 $\label{eq:continuous} \begin{array}{c} 220\text{-}SL \\ \text{Two-channel amplifier with LIN modul} \end{array}$




220-C Oscillator card

Accessories

Optional Accessories



Capacitive Displacement Sensors Full line of standard cylindrical, threaded and button sensors



Disc Brake Wear Analysis Sensors The model HPC-150C-H-IC-00 sensor assembly combines the benefits of small size and high temperature 750°F (400°C)



Calibration Stands
Calibration stands and micrometers



Thin Capacitive Probes
Standard models from .004" [0.1mm] thickness with .100" [2.54mm] linear range



Wand Holders
Wand holders with adjustable insertion
length and slot guides.



Bargrafx™ LabView® based data acquisition, linearization and display software.

≅Capacitec®

US HEADQUARTERS

Capacitec, Inc. 87 Fitchburg Road P.O. Box 819 Ayer, Massachusetts 01432 USA

TEL: 978-772-6033 FAX: 978-772-6036 email: sales@capacitec.com www.capacitec.com

EUROPEAN HEADQUARTERS

Capacitec Europe 16, rue Séjourné 94044 CRETEIL cedex FRANCE

TEL: 33 1 43 39 48 68 FAX: 33 1 49 80 07 49 email: eurosales@capacitec.com http://fr.capacitec.com