


An ISO/TS 16949, ISO 9001 and ISO 14001 Certified Company



SURFACE MOUNT SCHOTTKY BARRIER RECTIFIER



DO-214AB (SMC) Surface Mount Package

SK52 - S510

For use in Low Voltage, High Frequency Inverters, Free Wheeling Diodes and Polarity Protection Applications

MAXIMUM RATINGS AND ELECTRICAL CHARACTERISTICS

Rating at 25°C ambient temperature unless specified otherwise. Resistive or Inductive Load.

DESCRIPTION	SYMBOL	SK52	SK53	SK54	SK55	SK56	SK58	SK59	S510	UNIT
Maximum Peak Repetitive Reverse Voltage	V _{RRM}	20	30	40	50	60	80	90	100	V
Maximum RMS Voltage	V _{RMS}	14	21	28	35	42	56	64	71	V
Maximum DC Blocking Voltage	V _{DC}	20	30	40	50	60	80	90	100	V
Maximum Average Forward Rectified Current Lead Length at $T_L=75^{\circ}C$	I _(AV)				5.	0	-			А
Peak Forward Surge Current 8.3ms single half sine-wave superimposed on rated load	I _{FSM}	100.0				A				
Maximum Instantaneous Forward Voltage I _F =5.0A	*V _F		0.50		0.	70		0.85		V
Maximum DC Reverse Current T _a =25°C	*I _R	0.5								mA
Rated DC Blocking Voltage T _a =100°C		20								mA
Thermal Resistance Junction to Ambient	**R _{th (j-a)}	TYP55						°C/W		
Thermal Resistance Junction to Lead	**R _{th (J-L)}	TYP17					°C/W			
Operating Junction Temperature Range	Тj	- 55 to +125						٥C		
Storage Temperature Range	T _{stg}	- 55 to +150					٥C			

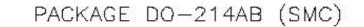
* Pulse Test With PW=300ms, 1% Duty Cycle.

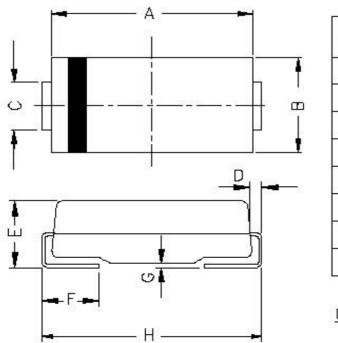
** Mounted on PCB with 0.55" x 0.55" (14 x 14mm) Copper Pad Area

SK52_S510Rec290405E

SK52 - S510

DO-214AB (SMC) Surface Mount Package





DIM	MIN.	MAX.			
A	6.60	7.11			
В	5.59	6.22			
С	2.75	3.25			
D	0.152	0.305			
Е	2.00	2.62			
F	0.76	1.27			
G	0.051	0.203			
Н	7.75	8.13			

DIMENSIONS ARE IN mm

SK52_S510Rec290405E

DO-214AB (SMC) Surface Mount Package

Disclaimer

The product information and the selection guides facilitate selection of the CDIL's Discrete Semiconductor Device(s) best suited for application in your product(s) as per your requirement. It is recommended that you completely review our Data Sheet(s) so as to confirm that the Device(s) meet functionality parameters for your application. The information furnished in the Data Sheet and on the CDIL Web Site/CD are believed to be accurate and reliable. CDIL however, does not assume responsibility for inaccuracies or incomplete information. Furthermore, CDIL does not assume liability whatsoever, arising out of the application or use of any CDIL product; neither does it convey any license under its patent rights nor rights of others. These products are not designed for use in life saving/support appliances or systems. CDIL customers selling these products (either as individual Discrete Semiconductor Devices or incorporated in their end products), in any life saving/support appliances or systems or applications do so at their own risk and CDIL will not be responsible for any damages resulting from such sale(s).

CDIL strives for continuous improvement and reserves the right to change the specifications of its products without prior notice.



CDIL is a registered Trademark of Continental Device India Limited C-120 Naraina Industrial Area, New Delhi 110 028, India. Telephone + 91-11-2579 6150, 5141 1112 Fax + 91-11-2579 5290, 5141 1119 email@cdil.com www.cdilsemi.com

SK52_S510Rec290405E