

GT-41076-0609-2.5-IS-P2

INPUT VOLTAGE: 100-240 VAC INPUT CURRENT:

0.3 A RMS MAX

INPUT FREQUENCY:

6 Watts, Potted Switching Power Supply, Universal Input, ITE, Class II, Level V






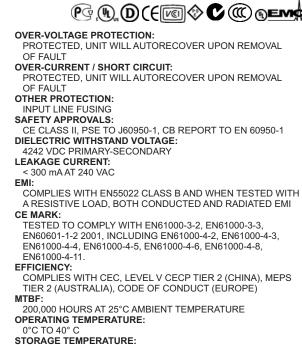








SWITCHING FREQUENCY: 66.5 KHz TYPICAL



-40°C TO 80° C

HUMIDITY:

0% TO 90% RELATIVE HUMIDITY

```
RoHS:
```

COMPLIES WITH EU 2002/95/EC AND CHINA SJ/T 11363-2006



OUTPUT VOLTAGE / CURRENT:

OUTPUT VOLTAGE (VDC)	OUTPUT CURRENT (A)	RATED OUTPUT POWER (W)
+5.0	0 - 1.2	0 - 6.0
+9.0	0 - 0.66	0 - 6.0
+12.0	0 - 0.5	0 - 6.0
+15.0	0 - 0.4	0 - 6.0
+18.0	0 - 0.33	0 - 6.0
+24.0	0 - 0.25	0 - 6.0
+36.0	0 - 0.17	0 - 6.0
+48.0	0 - 0.125	0 - 6.0
+55.0	0 - 0.11	0 - 6.0
	VOLTAGE (VDC) +5.0 +9.0 +12.0 +15.0 +18.0 +24.0 +36.0 +48.0	VOLTAGE (VDC) CURRENT (A) +5.0 0 - 1.2 +9.0 0 - 0.66 +12.0 0 - 0.5 +15.0 0 - 0.4 +18.0 0 - 0.33 +24.0 0 - 0.25 +36.0 0 - 0.17 +48.0 0 - 0.125

SPECIFICATIONS MAY CHANGE WITHOUT PRIOR NOTICE. CONSULT GLOBTEK CUSTOMER SERVICE FOR LATEST SPECIFICATIONS.



GT-41076-0609-2.5-IS-P2

6 Watts, Potted Switching Power Supply, Universal Input, ITE, Class II, Level V



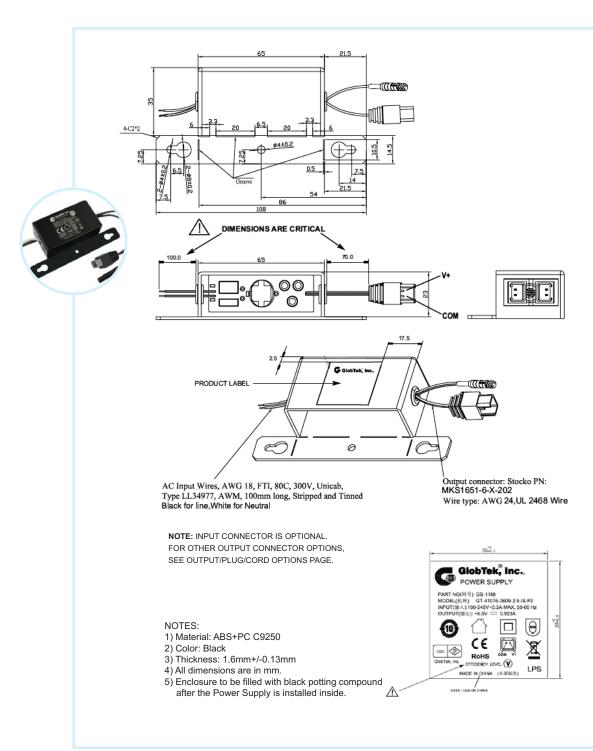












SPECIFICATIONS MAY CHANGE WITHOUT PRIOR NOTICE. CONSULT GLOBTEK CUSTOMER SERVICE FOR LATEST SPECIFICATIONS.

www.globtek.com