
Proximity Sensors Capacitive Thermoplastic Polyester Housing Types CD46, DC, Teach-in







- Thin Profile Capacitive Level Sensor
- Featuring TRIPLESHIELD™ Sensor Protection
- Sensing distance: 1 10 mm
- Teach-in of sensing distance via push-button or wire-input
- Selectable make or break switching by means of Teach-in function
- · Protection: Short-circuit, transients and reverse polarity
- Alarm output

Output type

Output configuration

- 5 years of warranty
- Alarm output when operating current > 250 mA

Product Description

Capacitive proximity level switch with a sensing distance of 10 mm non-flush mounted. The switching points can be altered by means of the Teach-in function. 3-wire DC output with

selectable make (NO) or break (NC) switching and NPN Alarm. Grey/black polyester housing with 2 m PVC cable.

Designed for front, pipe or plane mounting.

Copacitive proximity switch Housing hight (mm) Housing material Housing length Detection principle Rated operating dist. (mm)

Type Selection

Housing dimensions Rated operating distance (S_n)		Ordering no. NPN, Cable	Ordering no. PNP, Cable		
28x46x5,5 mm	10 mm	CD46CNC10NP	CD46CNC10PP		

Specifications

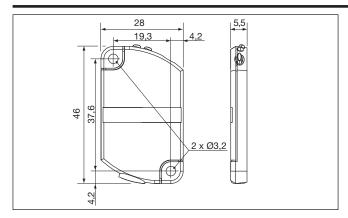
Sensing range (S _d)			
	1 - 10 mm		
	factory set at 10 mm		
Sensitivity	Adjustable (Teach-in)		
Effective operating dist. (S _r)	$0.9 \times S_n \le S_r \le 1.1 \times S_n$		
Usable operating dist. (Su)	$0.8 \ x \ S_r \leq S_u \leq 1.2 \ x \ S_r$		
Repeat accuracy (R)	≤ 5%		
Hysteresis (H)	Depending on Teach-in		
Rated operational volt. (U_B)	10 to 30 VDC (ripple incl.)		
Ripple	≤ 10%		
Rated operational current (I _e)	≤ 200 mA (continuous)		
No-load supply current (I _o)	≤ 12 mA		
Voltage drop (U _d)	≤ 2.5 VDC @ max. load		
Protection	Short-circuit, reverse polarity, transients		
TRIPLESHIELD TM			
protection-EMC			
IEC 1000-4-2/EN 61000-4-2	30 kV		
IEC 1000-4-3/EN 61000-4-3	> 10 V/m		
IEC 1000-4-4/EN 61000-4-4	3 kV		
IEC 1000-4-6/EN 61000-4-6	> 10 V _{rms} *		

* N	ot ol	oserved	around	the	oscillator	frequency	⁄: Ο.	3 -	1.6 MHz	
-----	-------	---------	--------	-----	------------	-----------	-------	-----	---------	--

Frequency of operating cycles (f)	10 Hz
Indication	10112
For output ON	LED, yellow
For safe/unsafe	LED, green
Environment	
Degree of protection Operating temperature Storage temperature	IP 68 -20° to +80°C (-4° to +176°F) -40° to +85°C (-40° to +185°F)
Housing material Body Button and Lightguide	Grey/black PBT TPE-U
Connection Cable	Black, 2 m, 4 x 0.14 mm ² Oil proof, PVC
Weight	50 g
Approvals	UL, CSA
CE-marking	Yes



Dimensions



Adjustment

The environments in which capacitive sensors are installed can often be unstable regarding temperature, humidity, object distance and industrial (noise) interference. Because of this, Carlo Gavazzi offers as standard features in all

TRIPLESHIELD™ capacitive sensors a user-friendly sensitivity adjustment instead of having a fixed sensing range, extended sensing range to accommodate mechanically demanding areas, temperature stability to ensure minimum

need for adjusting sensitivity if temperature varies and high immunity to electromagnetic interference (EMI).

Installation Hints

Capacitive sensors have the unique ability to detect almost all materials, either in liquid or solid form. Capacitive sensors can detect metallic as well as non-metallic objects, however, their traditional use is for non-metallic materials such as:

 Plastics Industry Resins, regrinds or moulded products.

Chemical Industry

Cleansers, fertilisers, liquid soaps, corrosives and petrochemicals.

Wood Industry

Saw dust, paper products, door and window frames.

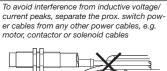
Ceramic & Glass Industry

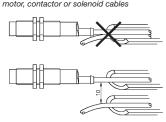
Raw material, clay finished products, bottles.

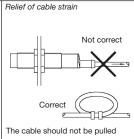
Packaging Industry

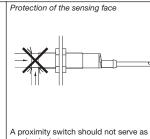
Package inspection for level or contents, dry goods, fruits and vegetables, dairy products.

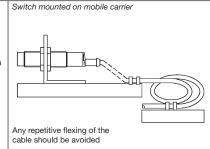
Materials are detected due to their dielectric constant. The bigger the size of an object, the higher the density of material, the better or easier it is to detect the object. Nominal sensing distance for a capacitive sensor is referenced to a grounded metal plate (ST37). For additional information regarding dielectric ratings of materials please refer to Technical Information.











Delivery Contents

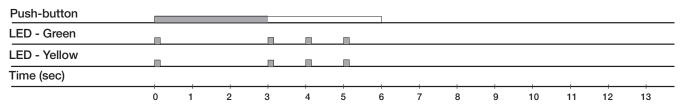
- Capacitive switch
- Packaging: Cardboard box
- Installation & Adjustment Guide



Teach-in Guide

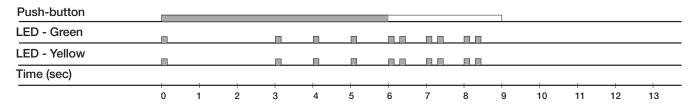
Adjustment - Background No target present

Press push-button >3 seconds until LED's are flashing one time per second. The background will be calibrated when the push-button is released during the following 3 seconds



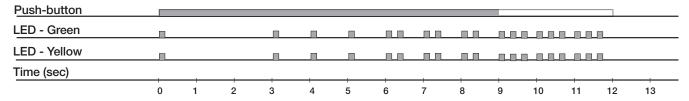
Adjustment - Object Target present

Press push-button >6 seconds until LED's are flashing two times per second. The object will be calibrated when the push-button is released during the following 3 seconds



Adjustment - NO - NC

Press push-button >9 sec. until LED's are flashing three times per second. The status of NO-NC will toggle when the push-button is released during the following 3 seconds



Releasing the push-button after 12 sec. returns the sensor to factory settings.

Wiring Diagrams

