


JA-25H200 accelerometer







Key features

- 200 °C operating temperature
- High accuracy with long term stability
- Shock and vibration resistant
- Ultimate reliability
- Easy to integrate

The 200 °C JA-25H200 accelerometers have been developed to meet the increasing high temperature needs of downhole applications. As one of the key suppliers of accelerometers to downhole applications JAE has used its wealth of knowledge to extend the working temperature of the accelerometer to provide reliable long term operation even at extreme temperatures without compromising performance.

Applications

Designed for extreme downhole applications including:

- Directional Drilling
- MWD/LWD
- Wireline

These high performance servo balanced quartz accelerometers have been specifically designed to survive the environmental challenges of downhole applications including Directional Drilling, MWD/LWD and Wireline. The proven rugged design provides reliable long term operation even at 200 °C.

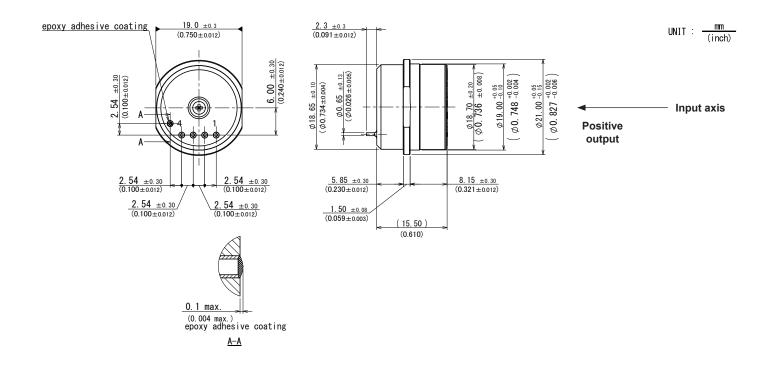
An extreme product for extreme applications.

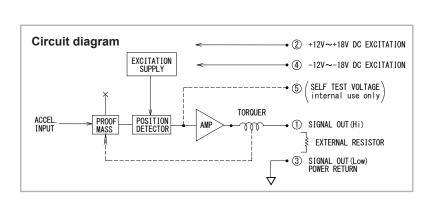
Accelerometers must only be exported in accordance with all relevant regulations.

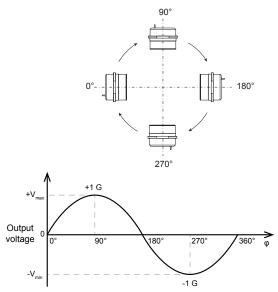


Dimensional drawings

JA-25H200









Technical data

Environmental							
Temperature (operating/non-operating)			-40 °C to +200 °C				
Vibration	Sine		30 G 0-peak, 30 Hz - 500 Hz				
Vibration	Random		20 Grms, 15 Hz - 500 Hz				
Shock (0.5 ms, half sine)	Operating		1,000 G *				
	Survival		1,500 G *				
Electrical							
Input voltage			$\pm 12.0 \text{ V}_{DC}$ to $\pm 18.0 \text{ V}_{DC}$				
Input current (quiescent)			5.5 mA max.				
Insulation resistance (power return to case)			50 M Ω min. @ 50 V $_{DC}$				
Mechanical Section 1997 (1997)							
Weight			20 grams max.				
Material			Stainless steel (non-magnetic)				
Performance							
Measurement range			±4.0 G min.				
Output voltage			$\pm 10.0 \text{ V}_{DC}$ min. @ $\pm 15.0 \text{ V}_{DC}$ excitation				
Scale factor	Nominal (@ 25 °C)		1.30 mA/G ± 5 %				
	Temperature coefficient	-40 °C to +100 °C	±180 ppm/°C max.				
		+100 °C to +200 °C	±1,000 ppm/°C max.				
Bias	Nominal (@ 25 °C)		±15.0 mG max.				
	Temperature coefficient		±100 μG/°C max.				
Axis alignment	Nominal (@ 25 °C)		±3.0 mrad max.				
	Temperature coefficient		±5 μrad/°C max.				
Noise	1 Hz to 500 Hz		4 μA rms max.				
	500 Hz to 10 kHz		14 μA rms max.				
Resolution and Threshold		±1.0 μG max.					
Linearity		±0.01 % full scale max.					
Frequency response (bandwidth)			600 Hz min.				
Long term stability (1 year)	Combined Scale factor and Bias shift		1,800 μG max.				
Long term stability (1 year)	Axis alignment		±400 μrad max.				

¹ G = 9.80665 m/s²

^{*} Please contact JAE for further information



Contact information

North and South America

JAE Electronics, Inc. 1100 W. Park One Drive Sugar Land TX 77478 United States

T: +1 281 325 5760

E: support.aerospace@jae.com

Europe¹

JAE Europe, Ltd. 200 Fowler Avenue Farnborough Business Park Hampshire GU14 7JP United Kingdom

T: +44 1252 55 11 00

E: support.aerospace@jae.co.uk

Japan and Rest of World

Japan Aviation Electronics Industry, Ltd. 1-19, Aobadai 3-chome Meguro-ku Tokyo 153-8539 Japan

T: +81 3 3780 2925 E: aeroinfo@jae.co.jp

More accelerometers from JAE



JA-5 series Φ25 mm



JA-25 series Φ19 mm



JA-35 series Φ15 mm

For more information on these products and other product ranges visit www.jae.com/aero

More downhole products from JAE



Magnetometers



Directional Modules

Document revision table

Document number	Issue	Revision date	Changes
JA-25H200_DS	01	01/03/2016	New document

JAE reserves the right to modify specifications without prior notice.