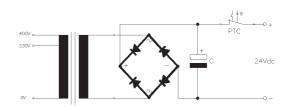
DC power supplies

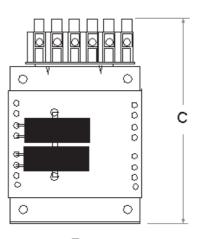
# 230-400V/24VDC - max 10% ripple

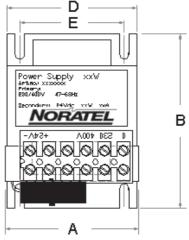
## Type SUSL-K

Compact single-phase DC power supply with 24 VDC secondary voltage. Max. residual ripple approx. 10%. Designed and tested according to norm EN61558-2-6. Separate insulated windings. Protected against short circuit and overload with PTC fuse on. For fixed installation in cabinets or switchboards. Application: Power supply for PLC requiring DC voltage with max. 10% residual ripple. 230 or 400 Volt system voltage. Wiring diagram



### Dimensions





#### **Technical specifications**

•	Input voltage:	230-400V
---	----------------	----------

- Frequency: 47-63Hz
- Output voltage: 24VDC
- Max. ripple: 10% RMS
- Efficiency: >65%
- According to: EN61558-2-6
- Test/insulating voltage: 4kV AC RMS

I

- Construction class:
- Insulation class: B (130°C)
- Ambient temp.  $(t_a)$ : 40°C
- Degree of protection: IP00

#### Standard types

Туре	Voltage Sec. DC (V)	Current Sec. DC (A)	Power (W)	Losses (W)	Dimensions A-B-C-D-E (mm)	Weight (Kg)	Art. no.
SUSL-K066B	24	١,0	24	12	56-70-92-55-33	1,1	5-192-000009
SUSL-K078C	24	2,0	48	20	70-83-103-65-39	١,6	5-192-000010
SUSL-K084B	24	3,0	72	23	72-94-112-70-56	١,9	5-192-000011

