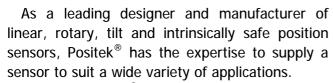


# LIPS® S114 SUBMERSIBLE STAND-ALONE LINEAR POSITION SENSOR

### Position feedback for industrial and scientific applications

- Non-contacting inductive technology to eliminate wear
- Travel set to customer's requirement
- Compact and self-contained
- · High durability and reliability
- High accuracy and stability
- Sealing to IP68 10Bar



Our S114 LIPS® (Linear Inductive Position Sensor) is an affordable, durable, high-accuracy position sensor. The S114 is an affordable, durable, high-accuracy position sensor derived from the P101. Designed for applications where the sensor would be completely submerged during normal operation, it retains desirable features such as compact size, good sensor performance yet capable of working in pressures The S114, like all Positek® up to 10Bar. sensors, provides a linear output proportional to displacement. Each unit is supplied with the output calibrated to the travel required by the customer, from 5 to 800mm and with full EMC protection built in. The sensor is very robust, the body and push rod being made of stainless steel for long service life and environmental Overall performance, repeatability resistance. and stability are outstanding over a wide temperature range. The sensor is easy to install with mounting options including M5 stainless steel rod eye bearings and body clamps. push rod can be supplied free or captive, with female M5 thread, an M5 rod eye, or dome end. Captive push rods can be sprung loaded, in either direction, on sensors up to 300mm of The S114 also offers a wide range of mechanical and electrical options, environmental sealing is to IP68 10Bar.



### **SPECIFICATION**

**DIMENSIONS** 

Body diameter 35 mm

Body length (Axial version)
Body length (Radial version)
Push rod extension

measurement length + 166 mm
measurement length + 189 mm
measurement length + 9mm, OD 9.45mm

For full mechanical details see drawing S114-11

Independent linearity  $< \pm 0.25\%$  up to 450mm @ 20°C  $< \pm 0.5\%$  over 450mm @ 20°C

Temperature coefficients  $< \pm 0.01\%$ /°C Gain &  $< \pm 0.01\%$ FS/°C Offset

Frequency response > 10 kHz (-3dB)

Environmental Temperature Limits (Non Icing)
Operating
-40 to +125°C standard
-20 to +85°C buffered

Storage -40 to +125°C Sealing IP68 10Bar

EMC Performance EN 61000-6-2, EN 61000-6-3

 Vibration
 IEC 68-2-6:
 10g

 Shock
 IEC 68-2-29:
 40 g

 MTBF
 350,000 hrs 40°C Gf

Drawing List

S114-11 Sensor Outline Drawings, in AutoCAD® dwg or dxf format, available on request.

Do you need a position sensor made to order to suit a particular installation requirement or specification? We'll be happy to modify any of our designs to suit your needs - please contact us with your requirements.





# LIPS® S114 SUBMERSIBLE STAND-ALONE LINEAR POSITION SENSOR

## Position feedback for industrial and scientific applications

## How Positek's PIPS® technology eliminates wear for longer life

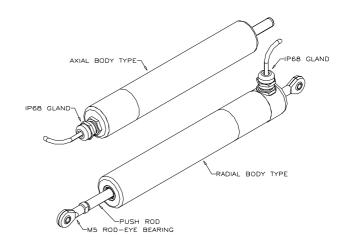
Positek's PIPS® technology (Positek Inductive Position Sensor) is a major advance in displacement sensor design. PIPS®-based displacement transducers have the simplicity of a potentiometer with the life of an LVDT/RVDT.

PIPS<sup>®</sup> technology combines the best in fundamental inductive principles with advanced micro-electronic integrated circuit technology. A PIPS<sup>®</sup> sensor, based on simple inductive coils using Positek's ASIC control technology, directly measures absolute position giving a DC analogue output signal. Because there is no contact between moving electrical components, reliability is high and wear is eliminated for an exceptionally long life.

PIPS<sup>®</sup> overcomes the drawbacks of LVDT technology – bulky coils, poor length-to-stroke ratio and the need for special magnetic materials. It requires no separate signal conditioning.

Our LIPS® range are linear sensors, while RIPS® are rotary units and TIPS® are for detecting tilt position. Ask us for a full technical explanation of PIPS® technology.

We also offer a range of ATEX-qualified intrinsicallysafe sensors.



### **TABLE OF OPTIONS**

MEASUREMENT RANGE: Factory-set to any length from 5 to 800mm in increments of 1mm.

#### **ELECTRICAL INTERFACE OPTIONS**

OUTPUT SIGNAL Standard:	SUPPLY INPUT	OUTPUT LOAD
0.5-4.5V dc ratiometric Buffered:	$\pm +5V$ dc nom. $\pm 0.5V$ .	5kΩ min.
0.5-4.5V dc	+24V dc nom. + 9-28V.	5kΩ min.
±5V dc	±15V dc nom. ± 9-28V.	5kΩ min.
0.5-9.5V dc	+24V dc nom. + 13-28V.	5kΩ min.
±10V dc	±15 V dc nom. ± 13.5-28V.	5kΩ min.
Supply Current	10mA typical, 20mA maximum.	
4-20mA (2 wire)	+24 V dc nom. + 18-28V.	300Ω @ 24V.
(3 wire sink)	+24 V dc nom. + 13-28V.	950Ω @ 24V.
(3 wire source)	+24 V dc nom. + 13-28V.	$300\Omega$ max.

### CONNECTOR OPTIONS


Cable with PG7 gland Axial, IP68 10Bar Cable with PG7 gland Radial, IP68 10Bar

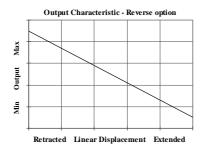
Cable length >50cm - please specify length in cm

### MOUNTING OPTIONS

 $\mbox{M5}\ \mbox{rod}$  eye bearing ( radial versions), Body Tube Clamp/s (axial or radial versions).

PUSH ROD OPTIONS – standard retained with M5x0.8 female thread, M5 rod eye bearing, Dome end, Sprung loaded (retraction or extension) or Free.







For further information please contact:

www.positek.com sales@positek.com

Tel: +44(0)1242 820027 fax: +44(0)1242 820615

Positek Ltd, Andoversford Industrial Estate, Cheltenham GL54 4LB U.K.