CONSTRUCTION:

- 1.1 Transformers to be made in accordance with MIL-PRF-27E TF5V03YY.
- 1.2 All material used in this construction must be greater than 180 C
- 1.3 Lead wire to withstand Pull test of MIL-PRF-27

ELECTRICAL:

HIPOT: 1000VAC, WDG-WDG-INSERT

INSULATION RESISTANCE: 500V 10,000KOHMS MIN

NO LOAD RATIO:

(1-2)=108V +/- 1v 400Hz

(3-4)= 27.00V TO 27.6V

(4-5)= 27.00V TO 27.6V

DCR

(1-2)= .300MAX OHM

(3-4) = .045MAX OHM

(4-5)= .045MAX OHM

ENVIRONMENTAL:

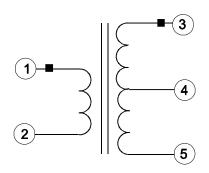
3.1 Must survive Vibration MIL-STD-202 MD 204G and Shock MIL-STD-202 MD213C

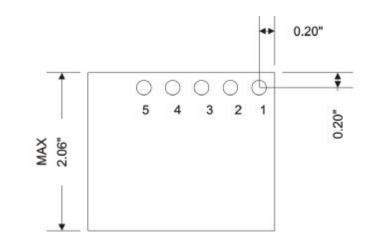
MECHANICAL:

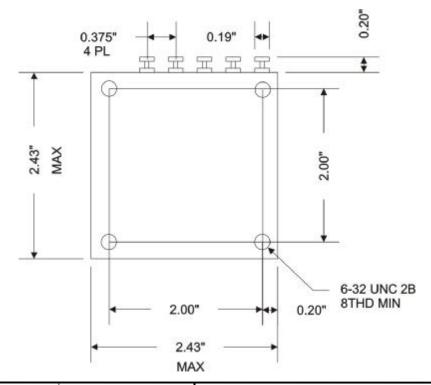
- 4.1 Mark Lead numbers on lead or part body
- 4.2 Mark: RAYCO ELECTRONICS 04620/5T2971 DATE CODE on body of part in accordance with MIL-STD-130

APPROVED SOURCE OF SUPPLY

5.1 Rayco Electronics Mfg Inc Cage Code (04620) 1220 W. 130th St, Gardena CA 90247







THIS DOCUMENT CONTAINS PROPRIETARY INFORMATION, AND SUCH INFORMATION MAY NOT BE DISCLOSED TO OTHERS FOR ANY PURPOSE NOR USED FOR MANUFACTURING PURPOSE WITHOUT WRITTEN PERMISSION FROM RAYCO ELECTRONICS MFG. INC..

NEXT ASSY 2/26/05 DWN **TOLERANCES** MMP UNLESS OTHERWISE SPECIFIED ARE IN INCHES AND AS BELOW CAGE REV MPP **DECIMAL** 5T2971 04620 .XXX .XX ±0.1 ±0.03 ±0.010 SCALE UNIT WEIGHT ANGLE = $\pm 5^{\circ}$ SH 1 OF 1

PDF 文件使用 "pdfFactory Pro" 试用版本创建 <u>www.fineprint.com.cn</u>