





Rohmann GmbH



ELOTEST M2 V3 - designed as a "one-hand instrument" based on ergonomic industrial-medicine recommendations. The center of gravity rests in the palm to provide long fatigue-free work.



Conductivity and layer thickness measurement with the ELOTEST M2 V3

• The "one-hand" generation with full eddy current functionality

 Dual frequency operation, independently adjustable

• Full frequency range from 10 Hz to 12 MHz. All filter functions (LP, HP, BP) to optimize the signal for static and dynamic testing.


• High-definition LCD-display with LED-backlight. Full contrast in any kind of light.

• Integrated reference standards to promptly verify signals.

• Pictograph-guided unambiguous "one-hand operation" via 9 keys for all selected functions via the set-up menu.



Display either as impedance plane or time-



Dual Frequency Mix Mode Simultaneous display of both channels and the mix channel.



Dual Screen Rotor Mode Impedance display with circum

ELOTEST® M2

Storemode:










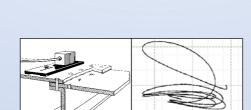
The **ELOTEST M2 V3** allows all types of manual inspection beginning with the high-frequency crack detection of high-alloy components to mediumfrequency crack and corrosion tests to low-frequency tests of multi-layer structures for stress cracks.



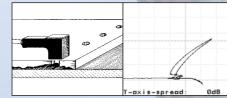
The docking station converts the one-hand instrument into a table-top instrument with a connector for PC or printer. By simply plugging it in, the intelligent charger electronics is activated and keeps the battery pack that is integrated in the instrument at its optimum load level.



Standard Screen Mode base; a task bar of pictographs is used to set the parameters.



Testing for surface defects and hidden structural



Measuring corrosion and conductivity



off

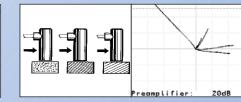
Strip Chart Mode

the impedance display.

Long-term recording of the X- and Y-signal

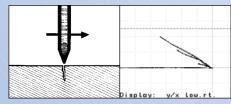
components with a reconstruction feature for

Defect analysis of built-in tubes with co-axial and rotating internal tubes probes



Material properties/ hardness sorting

Typical Applications



Manual inspection with differential and absolute probes





Technical Data



User-Interface ELOTEST M2

- Pictograph-based, one-hand operation via key pad with key-click
- 6 languages: English, German, French, Italian, Swedish and Spanish
- Direct-function keys for offset- and liftoff-compensation
- Programmable function key
- Intuitive operation using only one submenu-level

Probe Connection

- 11-pin Fischer socket, compatible with the 8-pin Rohmann connector
- BNC connector for parametric probes (resonant probes)
- OEM probes to be connected via an adapter or directly to the BNC
- Speed control for rotor (torque compensated) in 10 steps (corresponds to approx. 900 rpm to 2700 rpm using Rohmann standard

Active Probe Compensation

- Compensation of the probe response signal for optimum signal dynamics
- Automatic test frequency selection using the probe characteristics
- Automatic balancing of single-coil probes using finely graduated, internal compensating loads (no external elements required)

Frequency Range

- 10 Hz to 12 MHz, continuously adjustable, display in Hz, kHz, MHz
- Adjustable driver current, from 0 % to 100 % in 2 % steps
- Frequency variation from nominal less than 1 %; frequency stability 50 ppm
- Dual-frequency operation in multiplex-mode

Gain

- Preamplification 0 to 60 dB in 0.5 dB steps (0 to 40 dB in 100 kHz range)
- Gain 0 to 60 dB in 0.5 dB steps
- Axis spread 0 to 20 dB in 1 dB steps
- Automatic selection of preamplification and gain

Phase

• 0-359.5° in 0.5° steps; step size adjustable

- Low-pass filter 1.3 Hz to 10 kHz in 40 steps
- High-pass filter 0 Hz to 10 kHz in 40 steps
- Band-pass filter 0 Hz to 10 kHz; combination of HP and LP
- Selectable automatic filter for rotor operation

LCD-Display

- LCD featuring long-life LED backlight, 80 x 60 mm (3.15" x 2.36")
- Temperature-compensated contrast setting
- Resolution 320 x 240 Pixel; refresh rate 75 Hz,
- 220,000 data samples/second, no signal delay
- Signal display covering 100% of the screen; over 89% with menu displayed

 • 80° viewing angle

Display Modes

- Impedance plane / spot display (X/Y), available for all probes
- Time-base/sweep display (Y/t), 5 ms to 60 s in 17 steps; synchronized
 Simultaneous X/Y- and Y/t-display (dual-screen mode)
- Reference signal may be displayed in the background
 2 screen grid sizes with adjustable intensity
- Selectable display range:
 X/Y center X/Y center bottom X/Y bottom right
- Freely positionable zero/null point
- Automatic trigger during rotor operation
- Simultaneous multi-signal display during multi-frequency operation
- Persistence: 0.1 s to 70 s adjustable in 12 steps
- On-screen signal storage; cleared manually or via auto-erase (2 80 s)

Gates/Alarm

- Alarm: optical and acoustic
- Active in all display modes; may be inverted
- Adjustable gates: +Y-gate, Box-gate, Circle-gate with adjustable flat in the Y-direction

Parameter Settings/Image Memory

- 99 user settings may be programmed, stored and recalled
- 50 application-related factory default settings (cannot be overwritten)
- 32 signal memories incl. parameter settings for documentation

- Parameter setups and images may be named using alphanumerical characters
- Image and parameter data may be printed and transmitted to personal computer
- Long-term recording (strip chart) of X- and Y-signals, from 20 s to 24 hours; 90,000 min/max-values (envelope, without data-loss)
- Data storage maintained (backup-battery)

Conductivity Measurement

- Measurement in % IACS or MS/m from 1 % IACS to 110 % IACS.
- Measuring frequency: 60 kHz
- Calibration using 2 individually adjustable calibration points

Coating Thickness Measurement

- Measurement of non-conductive layers on conductive non-ferromagnetic materials
- \bullet Measurement range up to 1000 μm or 40 mils

Multi-Frequency Operation

- 2-frequency multiplex
- Multiplex rate up to 1 kHz
- · Both frequencies fully adjustable, independent of each other
- Signal mix-function to suppress unwanted effects

Interfaces

RS232-interface for PC or printer (HP Laserjet and Epson LX80)

Operation with Lithium-Ion Batteries

- Without background light and rotor: approx. 8 hours
- With light and rotor: approx. 6 hours
- Indication of remaining charge capacity
- Acoustic and optical alarm for low battery
- Charge time Li-lon battery from 0 % to 70 % approx. 1 hour
- Charge time Li-lon battery from 0 % to 100 % approx. 6 hours
- Battery may be replaced in less than 10 seconds

Ambient Conditions

- Operation between -20 °C (-4 °F) and 50 °C (122 °F) at max. 85 % rel. humidity (non-condensating)
- \bullet Storage between -30 °C (-22 °F) and 80 °C (176 °F) at max. 85 % rel. humidity (non-condensating)
- Battery charge between 0 °C (32 °F) and 40 °C (104 °F) at max. 85 % rel. humidity (non-condensating)

Dimensions

- Ergonomic design
- Max. dimensions:
 - 320 mm (12.6") / 125 mm (4.92") / 73 mm (2.87") (length/width/depth)
- At display
- 120 mm (4.72") / 107 mm (4.21") / 53 mm (2.08") (length/width/depth)
- At handle:
- 185 mm (7.2") / 63 mm (2.48") / 44 mm (1.73") (length/width/depth)

Weight

- Ergonomically optimized center of gravity (inside the operator's hand)

- Instrument without battery approx. 530 g (1.1 lbs)
 Lithium-ion battery approx. 390 g (0.85 lbs)
 Wide-range charger approx. 560 g (1.23 lbs)
 Table-top charger (docking station) approx. 1,070 g (2.35 lbs)

- Power Supply (Options)
 Li-ion battery (14.8 V/2300 mAh)
- Mains operation with desk-top docking station (88 265 VAC/47 440 Hz) featuring intelligent battery management separately for instrument and second battery pack

Calibration Standards (optional)

 Calibration standards: titanium, aluminum, stainless and ferromagnetic steel with reference notches: 0.2/0.5/1.0 mm (0.039/0.02/0.008 inch) deep; may be inserted into the instrument handle

Setting Manager

PC-software to archive settings, generate test reports and screen shots