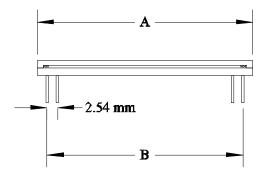
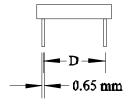

WINSLOW ADAPTICS

W72XXX SERIES Generic Data Sheet

















Also available from Winslow Adaptics are cost effective, time saving solutions to test, obsolescence, supply problems and upgrades. OEMs can upgrade equipment with custom Adaptics utilising additional logic, often saving considerable cost and time on re-design. If lead-time becomes an issue contact us for a suitable package converter. We specialise in conversion of all package lead-frames. For further information please contact your nearest sales office

sales@winslowadaptics.com

www.winslowadaptics.com

WINSLOW ADAPTICS

W72XXX SERIES Generic Data Sheet

Part Number	Pins	A	В	С	D
W7208	8	12.42	7.62	10.80	7.62
W7210	10	15.11	10.16	10.80	7.62
W7214	14	20.50	15.24	10.80	7.62
W7216	16	23.20	17.78	10.80	7.62
W7218	18	25.65	20.32	10.80	7.62
W7220	20	28.30	22.86	10.80	7.62
W7224	24	32.46	27.94	18.36	15.24
W7228	28	37.65	33.02	18.36	15.24
W7236	36	47.65	43.18	18.36	15.24
W7240	40	53.08	48.26	18.36	15.24

Suffix

T - Tin

G - Gold Flash

TRC - RoHS compliant Tin

Can't see what you want? Call us with your enquiry: 0044 1874 625555