



Cascadable Amplifier 1000 to 4000 MHz

PA48 / SMPA48

V1

Features

- ULTRAWIDE BANDWIDTH: 0.8-4.2 GHz (TYP.)
- HIGH OUTPUT LEVEL: +24 dBm (TYP.)
- HIGH GAIN: 16.0 dB (TYP.)
- GaAs FET AMPLIFIER

Description

The PA48 power amplifier is a discrete hybrid design, which uses thin film manufacturing processes for accurate performance and high reliability.


This two stage GaAs FET feedback amplifier design displays impressive performance characteristics over a broadband frequency range.

Both TO-8 and Surface Mount packages are hermetically sealed, and MIL-STD-883 environmental screening is available.

Ordering Information

| er Packa | age |
|-----------|-----------|
| TO-8 | ВВ |
| Surface N | Mount |
| SMA Conne | ectorized |
| SMA Conne | ectoriz |

Product Image



Electrical Specifications: $Z_0 = 50\Omega$, $V_{CC} = +15 V_{DC}$

| Parameter | Units | Typical | Guar | anteed |
|------------------------------------|-------|---------------|---------------|----------------|
| Parameter | | 25°C | 0° to 50°C | -54° to +85°C* |
| Frequency | GHz | 0.8-4.2 | 1.0-4.0 | 1.0-4.0 |
| Small Signal Gain (min) | dB | 16.0 | 14.0 | 13.5 |
| Gain Flatness (max) | dB | ±0.4 | ±0.7 | ±0.8 |
| Reverse Isolation | dB | 33 | | |
| Noise Figure (max) | dB | 5.5 | 7.0 | 7.5 |
| Power Output @ 1 dB comp. (min) | dBm | 24.0 | 22.5 | 21.5 |
| IP3 | dBm | +34 | | |
| IP2 | dBm | +45 | | |
| Second Order Harmonic IP | dBm | +55 | | |
| VSWR Input / Output (max) | | 1.7:1 / 1.6:1 | 2.0:1 / 1.9:1 | 2.2:1 / 2.1:1 |
| DC Current @ 15 Volts (max) | mA | 225 | 235 | 245 |

Absolute Maximum Ratings

| Parameter | Absolute Maximum |
|--|---------------------|
| Storage Temperature | -62°C to +125°C |
| Case Temperature | +85°C |
| DC Voltage | +16 V |
| Continuous Input Power | +17 dBm |
| Short Term Input power (1 minute max.) | 100 mW |
| Peak Power (3 µsec max.) | 0.25 W |
| "S" Series Burn-In Temperature (case) | +85°C |

Thermal Data: $V_{CC} = +15 V_{DC}$

| Parameter | Rating |
|---|--------|
| Thermal Resistance θ_{jc} | 75°C/W |
| Transistor Power Dissipation P _d | 1.264W |
| Junction Temperature Rise Above Case T _{jc} | +95°C |

^{*} Over temperature performance limits for part number CPA48, guaranteed from 0°C to +50°C only.

M/A-COM Inc. and its affiliates reserve the right to make changes to the product(s) or information contained herein without notice. M/A-COM makes no warranty, representation or guarantee regarding the suitability of its products for any particular purpose, nor does M/A-COM assume any liability whatsoever arising out of the use or application of any product(s) or information.

[•] North America Tel: 800.366.2266 / Fax: 978.366.2266

[•] Europe Tel: 44.1908.574.200 / Fax: 44.1908.574.300

Asia/Pacific Tel: 81.44.844.8296 / Fax: 81.44.844.8298

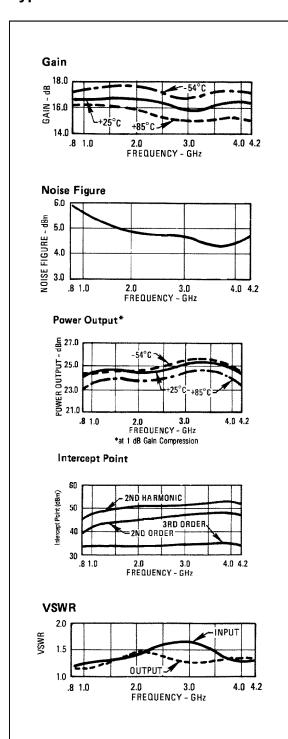




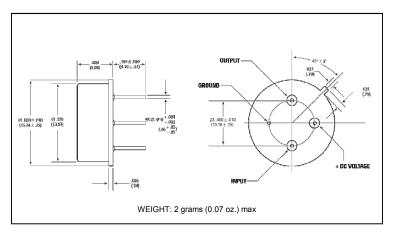
Cascadable Amplifier 1000 to 4000 MHz

PA48 / SMPA48

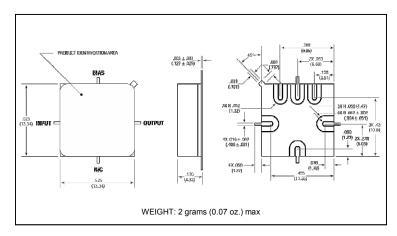
Typical Performance Curves at +25°C



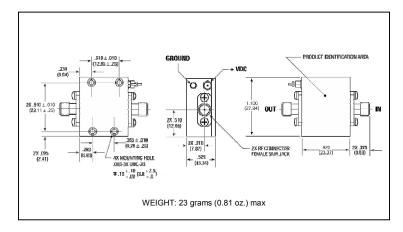
Outline Drawing: TO-8B *



Outline Drawing: Surface Mount *



Outline Drawing: SMA Connectorized *



- * Dimensions are inches (millimeters) ±0.015 (0.38) unless otherwise specified.
 - North America Tel: 800.366.2266 / Fax: 978.366.2266 Europe Tel: 44.1908.574.200 / Fax: 44.1908.574.300
 - Asia/Pacific Tel: 81.44.844.8296 / Fax: 81.44.844.8298