

Flatpack Four-Way Power Divider 0.2 - 300 MHz

DS-310

V2.00

Features

- 0.5 dB Typical Insertion Loss
- 1.1:1 Typical Midband VSWR

Guaranteed Specifications *

(From - 55°C to + 85°C)

	0.3-300 MHz
0.3-0.5 MHz	1.0 dB Max
0.5-100 MHz	0.5 dB Max
100-300 MHz	1.0 dB Max
0.3-0.5 MHz	20 dB Min
0.5-100 MHz	25 dB Min
100-300 MHz	15 dB Min
0.3-0.5 MHz	0.2 dB Max
0.5-100 MHz	0.2 dB Max
100-300 MHz	0.4 dB Max
0.3 -0.5 MHz	1.5° Max
0.5-100 MHz	4.0° Max
100-300 MHz	6.0° Max
0.3-0.5 MHz	2.0:1 Max
0.5-100 MHz	1.3:1 Max
100-300 MHz	1.4:1 Max
-	0.5-100 MHz 100-300 MHz 0.3-0.5 MHz 0.5-100 MHz 100-300 MHz 0.3-0.5 MHz 0.5-100 MHz 100-300 MHz 0.3-0.5 MHz 0.5-100 MHz 100-300 MHz 0.3-0.5 MHz 0.3-0.5 MHz 0.3-0.5 MHz 0.5-100 MHz

Operating Characteristics

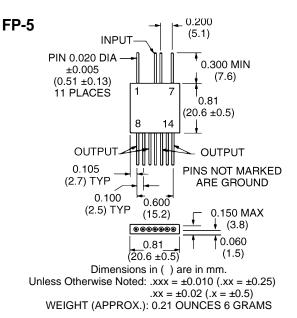
Impedance	50 Ohms Nominal
Maximum Power Rating or Input Power	1.0 Watt Max
Internal Load Dissipation	50 mW Max
Environmental	
MIL-STD-883 screening avail	ilable.
Pin Configuration	IN; P4
	Outputs; P8, P10, P12 & P14
	All other pins and case are ground.

*All specifications apply with 50 ohm source and load impedance.

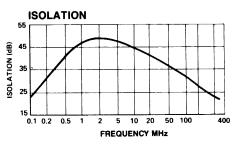
Ordering Information

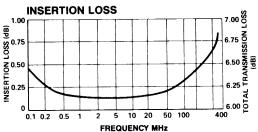
Model No).
DS-310	PIN

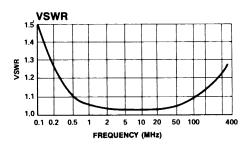
Package Flatpack



Typical Performance







M/A-COM Division of AMP Incorporated North America: Tel. (800) 366-2266, Fax (800) 618-8883 Asia/Pacific: Tel. +85 2 2111 8088, Fax +85 2 2111 8087 Europe: Tel. +44 (1344) 869 595, Fax +44 (1344) 300 020

.....



AMP and Connecting at a Higher Level are trademarks. Specifications subject to change without notice.