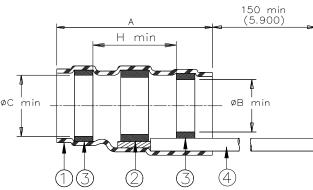
SPECIFICATION CONTROL DRAWING



Product Revision				Product Di	mensions		Cable Dimensions					
Product		Ident.	A±1.75	øB	øC	Н	øE	øF	øG	øD	J±0.5	
Name		Code	(A±0.07)	min	min	min	max	min	min	max	(J±0.02)	
SO63-1-55-GA-CL	*	SO631R	16.5	1.90	2.65	8.25	2.65	0.90	0.50	1.90	7.5	
			(0.650)	(0.075)	(0.105)	(0.325)	(0.105)	(0.035)	(0.020)	(0.075)	(0.295)	
SO63-2-55-GA-CL	*	SO632R	16.5	2.65	3.68	8.25	3.68	1.40	0.75	2.65	7.5	
			(0.650)	(0.105)	(0.145)	(0.325)	(0.145)	(0.055)	(0.030)	(0.105)	(0.295)	
SO63-3-55-GA-CL	*	SO633R	16.5	4.30	5.08	8.25	5.08	2.15	1.25	4.30	7.5	
			(0.650)	(0.170)	(0.200)	(0.325)	(0.200)	(0.085)	(0.050)	(0.170)	(0.295)	
SO63-4-55-GA-CL	*	SO634R	19.1	5.95	6.45	8.25	6.45	3.30	1.80	5.95	7.5	
			(0.750)	(0.235)	(0.255)	(0.325)	(0.255)	(0.130)	(0.070)	(0.235)	(0.295)	
SO63-5-55-GA-CL	*	SO635R	19.1	7.00	7.6	8.25	7.6	4.30	2.50	7.00	7.5	
			(0.750)	(0.275)	(0.300)	(0.325)	(0.300)	(0.170)	(0.100)	(0.275)	(0.295)	

* Consult Raychem for individual product revision. Contains more than 1 part name.

MATERIALS

1. INSULATION SLEEVE: Heat-shrinkable, transparent blue, radiation cross-linked modified polyvinylidene fluoride.

2. SOLDER PREFORM WITH FLUX AND THERMAL INDICATOR:

SOLDER: TYPE Sn63 per ANSI-J-STD-006.

FLUX: TYPE ROL1 per ANSI-J-STD-004.

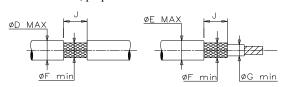
THERMAL INDICATOR: Fusible ring, melt point: 221°C.

3. MELTABLE RING: Environment resistant thermoplastic. Color:blue.

4. GROUND LEAD: MIL-W-22759/32-GA-CL. See part number guide for gauge and color information.

APPLICATION

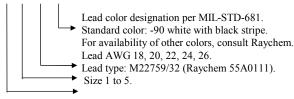
- 1. These parts will provide a shield termination assembly which will meet the requirements of MIL-S-83519/2 when installed in accordance with Raychem RCPS-100-70 on cables rated for at least 125°C, meeting the dimensional criteria listed, having tin or silver plated shields. See M83519 or consult Raychem for compatible insulation material.
- 2. Temperature rating: -55°C to +150°C. For best results, prepare the cable as shown:



Parts shall be noted with identification code per table.

"G" is the minimum diameter on which the sleeve will seal.

Part Number Guide: SO63-A-55-GA-CL



* A trademark of TE Connectivity.

	E Connectivity 0 Constitutional Drive enlo Park, CA 94025 USA			RAYC	HEM	TITLE: SOLDERSLEEVE* DEVICE WITH PRE-INSTALLED LEAD IMMERSION RESISTANT						
UNLESS OTHERWISE SPECIFIED DIMENSIONS ARE IN MILLIMETERS. INCHES DIMENSIONS ARE BETWEEN BRACKETS.							DOCUMENT NO.: SO63-A-55-GA-CL					
TOLERANCES: 0.00 N/A 0.0 N/A 0 N/A		drawing at any time. DUGHNESS IN suitability of the produ-			rves the right to amend this Users should evaluate the luct for their application.		DATE: 16-Apr-11		doc issue: 8			
DRAWN BY: M. FORONDA		CAGE CODE: 06090		REPLAC D9	ES: 81087	DCR NUMBER: D981962		PROD. REV.: SEE TABLE	SCALE: None	SIZE: A	SHEET: 1 of 1	

Print Date: 9-May-11 If this document is printed it becomes uncontrolled. Check for the latest revision.