

Grid Dish Parabolic Antenna GD5x

Innovative **Technology** for a **Connected** World



5150 TO 5850 MHz GRID DISH PARABOLIC ANTENNA

The 5 GHz parabolic grid directional antennas offered by Laird Technologies utilize a unique patented parabolic grid design with compact high performance feed. The antennas are constructed of welded steel wires which are galvanized and then powder coat painted with a light gray epoxy paint. The wire grid semi-parabolic design offers unsurpassed low wind loading while maintaining good RF performance. The compact low visual impact attractive styling blends well in almost any application. Mounting is simplified with the Laird Technologies bracket system made of galvanized steel with stainless steel hardware. The antenna comes with a bulkhead N female connector standard.

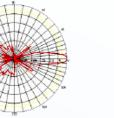
FEATURES **V**ROHS

- 22 dBi , 26 dBi, and 29 dBi models available
- Rugged and weatherproof
- Ultra low wind loading and low visual impact
- Vertical or horizontal polarization
- Type N female connector
- Super HD bracket models available for greater stability

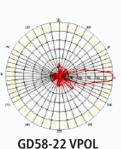
ANTENNA PATTERNS

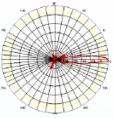
MARKETS

- 5 GHz wireless LAN applications
- Point-to-point backhaul
- WiMAX

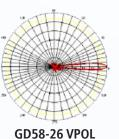


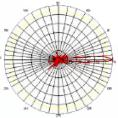
GD58-22 HPOL



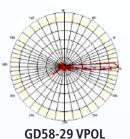


GD58-26 HPOL





GD58-29 HPOL



global solutions: local support.

Americas: +1.847 839.6907 IAS-AmericasEastSales@lairdtech.com

Europe: +1.32.80.7866.12 IAS-EUSales@lairdtech.com

Asia: +1.65.6.243.8022 IAS-AsiaSales@lairdtech.com

www.lairdtech.com



Grid Dish Parabolic Antenna GD5x

Innovative **Technology** for a **Connected** World

SPECIFICATIONS

PARAMETER	GD5x-21	GD58-22	GD5x-25	GD58-26	GD5x-28	GD58-29
Frequency range	GD57-21 5470-5725 MHz GD53-21 5150-5350 MHz	5725-5850 MHz	GD57-25 5470-5725 MHz GD53-25 5150-5350 MHz	5725-5850 MHz	GD57-28 5470-5725 MHz GD53-28 5150-5350 MHz	5725-5850 MHz
Gain	21 dBi	22 dBi	25 dBi	26 dBi	28 dBi	29 dBi
Horizontal beamwidth	10°		6°		4°	
Vertical beamwidth	11°		6°		б°	
Front to back	25 dB		30 dB		25 dB	
VSWR	1.5:1		1.5:1		1.5:1	
Impedance	50 ohm		50 ohm		50 ohm	
Input power	100 watts		100 watts		100 watts	
Operating temperature	-40° to +70°C		-40° to +70°C		-40° to +70°C	
Pole size	1 to 2 in (25 to 50 mm)		1 to 2 in (25 to 50 mm)		1 to 2 in (25 to 50 mm)	
Weight	3 lbs (1.4 kg)		6 lbs (2.7 kg)		11 lbs (5 kg)	
Dimension (W x L)	11.8 x 15.7 in (300 x 400 mm)		16.8 x 24 in (427 x 610 mm)		28.5 x 36 in (724 x 914 mm)	
Bracket tilt	+/- 45°		+/- 45°		+/- 45°	

WIND LOADING (LBS.)

MODEL	100 MPH	125 MPH	100 MPH WITH ½ IN RADIAL ICE
GD58-22	10 lbs	15.6 lbs	48 lbs
GD58-26	20 lbs	31 lbs	99 lbs
GD58-29	41 lbs	64 lbs	257 lbs

SYSTEM ORDERING

GD58-225.7-5.8 GHz 22 dBi directional antennaGD58-265.7-5.8 GHz 26 dBi directional antenna *GD58-295.7-5.8 GHz 29 dBi directional antenna *GD57-215.4-5.7 GHz 21 dBi directional antennaGD57-255.4-5.7 GHz 25 dBi directional antenna *

GD57-28	5.4-5.7 GHz 28 dBi directional antenna *
GD53-21	5.1-5.3 GHz 21 dBi directional antenna
GD53-25	5.1-5.3 GHz 25 dBi directional antenna *
GD53-28	5.1-5.3 GHz 28 dBi directional antenna *



NOTES

- All shipments F.O.B. Schaumburg, IL 60173
- * Super HD bracket system now available for large and medium grid. Add "HD" as prefix to part number
 Example: HDGD58-29

ANT-DS-GD5x 0611

Any information furnished by Laird Technologies, Inc. and its agents is believed to be accurate and reliable. All specifications are subject to change without notice. Responsibility for the use and application of Laird Technologies materials rests with the end user, since Laird Technologies and its agents cannot be aware of all potential uses. Laird Technologies materials no warranties as to the fitness, merchantability or suitability of any Laird Technologies materials or products for any specific or general uses. Laird Technologies shall not be laible for incidential or consequential damages of any kind. All Laird Technologies (Technologies, Inc. and Reinholds) and the materials or consequent of the consequence of the conse