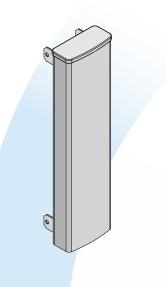


# SJS Series Sector Antenna SJS515090-16

## Innovative **Technology** for a **Connected** World



### 5.5 GHz DUAL-SLANT POLARIZED HIGH-PERFORMANCE 90° SECTOR

The Laird Technologies SJS515090-16 5.5 GHz wide-band, dual-slant polarized 90° sector antenna covers frequencies from 5.15-5.85 GHz. Extremely low-side lobes, null fill below the horizon, and uniform energy distribution with the coverage area are achieved thanks to our highly skilled engineering staff and the utilization of our proprietary Artificial Intelligence RF Optimizing development tool. Laird Technologies' suite of high-performance sector antennas feature proprietary design elements resulting in extremely high levels of system performance and ruggedness while maintaining very slim profiles with low wind and ice loading.

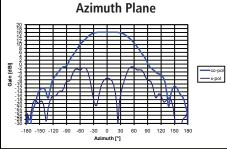
#### FEATURES **V**ROHS

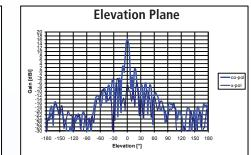
- 5.15-5.85 GHz full-band coverage
- Ultra low-side lobe performance
- Maximum null fill below the horizon
- Uniform cell coverage
- Rugged carrier class construction

### **ANTENNA PATTERNS**

### **MARKETS**

- High multi-path environment
- Large carrier class deployment
- Wireless broadband service provider
- Optimized for MIMO space time processing
- WiMAX





## global solutions: local support...

Americas: +1.847 839.6907 IAS-AmericasEastSales@lairdtech.com

Europe: +1.32.80.7866.12 IAS-EUSales@lairdtech.com

Asia: +1.65.6.243.8022 IAS-AsiaSales@lairdtech.com

www.lairdtech.com

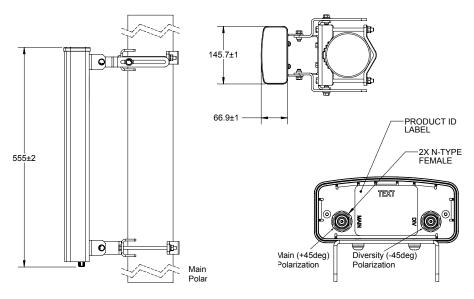


# SJS Series Sector Antenna SJS515090-16

Innovative **Technology** for a **Connected** World

#### **SPECIFICATIONS**

PARAMETER	SPECIFICATIONS
Antenna part number	SJS515090-16
Frequency range	5.15-5.85 GHz
Minimum gain	15.75 dBi
Nominal gain	16.25 dBi
Peak gain	16.75 dBi typ.
VSWR	2.0:1
3 dB beamwidth- azimuth	90°
3 dB beamwidth- elevation	6.5°
Electrical downtilt	0°
Elevation null fill	down to -12°
Azimuth and elevation sidelobes	ETSI EN 302.326-3 SS2
Polarization	Dual Linear, +45°/-45°
Maximum input power	20 W average, 240 W peak
Port-to-port isolation	30 dB min
Input Impedance	50 Ohm
Front-to-Back Ratio	>30 dB
Cross-polarization	<-15 dB
Mechanical size	See drawing
Weight	2.1 kg, 4.5 kg w/ bracket kit
Connector	N-type female
Radome	ASA Gray
Pole mounting hardware	Tilt mount kit 1.5 in to 4.5 in dia.
Lightning protection	DC grounded
Degree of protection	IP54



#### ANT-DS-SJS515090 0611

Any information furnished by Laird Technologies, Inc. and its agents is believed to be accurate and reliable All specifications are subject to change without notice. Responsibility for the use and application of Laird Technologies materials rests with the end user, since Laird Technologies and its agents cannot be aware of all potential uses. Laird Technologies materials or products for any specific or general uses. Laird Technologies shall not be lable for incidental or consequential damages of any kind. All Laird Technologies products for any specific or general uses. Laird Technologies shall not be lable for incidental or consequential damages of any kind. All Laird Technologies products for any specific or general uses. Laird Technologies, Dec. 2007, and the marks of Laird Technologies, the Laird Technologies, Terms and Conditions of sale in effect form time to time, a copy of which will be furnished upon request. © Copyright 2011 Laird Technologies, Inc. All Rights Reserved, Laird, Laird Technologies, the Laird Technologies, and che marks on target and marks of Laird Technologies, Inc. and filiate company thereof. Other product or service names may be the property of third parties. Nothing herein provides a license under any Laird Technologies or any third party intellectual property rights.