

date 11/29/2012

page 1 of 3

MODEL: PJ-068B-SMT | DESCRIPTION: MID MOUNT DC POWER JACK

FEATURES

- · mid mount for low profile applications
- ·fully shielded
- ·high current rating



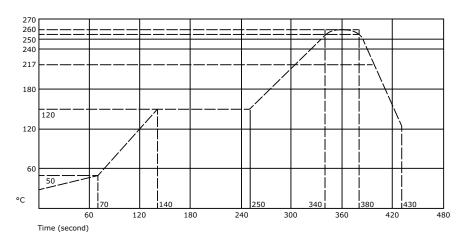
SPECIFICATIONS

parameter	conditions/description	min	typ	max	units
rated input voltage			16		Vdc
rated input current				5	А
contact resistance	between terminal and mating plug between terminal in a closed circuit ¹			50 30	$m\Omega$
insulation resistance	at 500 Vdc	100			МΩ
voltage withstand	at 50/60Hz for 1 minute			500	Vac
insertion/withdrawal force		0.3		3	kg
terminal strength	any direction for 10 seconds			500	g
operating temperature		-25		85	°C
life			5,000		cycles
RoHS	yes				

Notes:

SOLDERABILITY

parameter	conditions/description	min	typ	max	units
reflow soldering	see reflow profile	255	260	265	°C



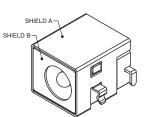
^{1.} When measured at a current of less than 100 mA / 1 kHz

^{2.} Add suffix "-TR" to the model number for tape & reel packaging

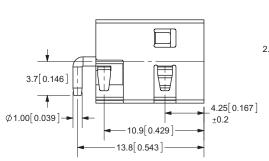
MECHANICAL DRAWING

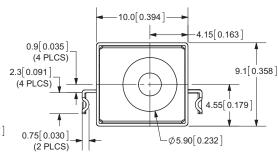
units: mm[inches]

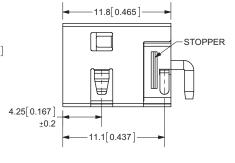
TOLERANCE: $X.X \pm 0.2mm$ $X.XX \pm 0.1mm$ $X.XXX \pm 0.05mm$

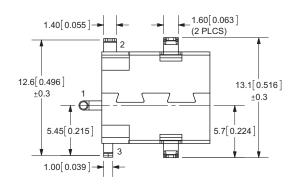


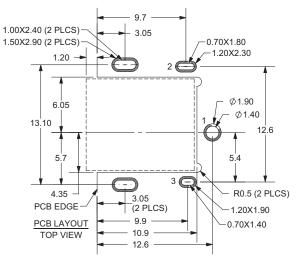
	MATERIAL	PLATING
terminal 1	brass	silver
terminal 2	copper alloy	silver
terminal 3	brass	silver
stopper	C.R. steel	nickel
shield-A	brass	nickel
shield-B	stainless steel	
plastic	PA6T	

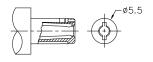












MATING PLUG Jack Insertion Depth: 8.2 mm

Schematic	-01 -03 -02
Model	Center Pin
PJ-068B-SMT	ø2.5 mm

REVISION HISTORY

rev.	description	date
1.0	initial release	05/04/2011
1.01	updated spec, added jack insertion depth	10/23/2012
1.02	added TR package option	11/29/2012

The revision history provided is for informational purposes only and is believed to be accurate.



Headquarters 20050 SW 112th Ave. Tualatin, OR 97062 800.275.4899

Fax 503.612.2383 cui.com techsupport@cui.com

CUI offers a one (1) year limited warranty. Complete warranty information is listed on our website.

CUI reserves the right to make changes to the product at any time without notice. Information provided by CUI is believed to be accurate and reliable. However, no responsibility is assumed by CUI for its use, nor for any infringements of patents or other rights of third parties which may result from its use.