C&K JA Series Rocker Switches

Features/Benefits

- · Right angle PCB mounting
- · Cost-effective solution

Typical Applications

- Modems
- Entertainment devices
- · Computer printers





Specifications

CONTACT RATING: Q contact material: 2 AMPS @ 125 V AC; 1 AMP @ 250 V AC (UL/CSA). See page G-81 for additional ratings.

ELECTRICAL LIFE: 10,000 make-and-break cycles at full load. CONTACT RESISTANCE: Below 20 m Ω typ. initial @ 2-4 V DC, 100 mA, for both silver and gold plated contacts.

INSULATION RESISTANCE: $10^9~\Omega$ min.

DIELECTRIC STRENGTH: 1,000 Vrms min. @ sea level.

OPERATING TEMPERATURE: -30°C to 85°C

Materials

HOUSING & ACTUATOR SUPPORT: 6/6 nylon (UL 94V-2), black.

ACTUATOR: 6/6 nylon (UL 94V-2), black. PLUNGER: Glass filled polyester (UL 94V-0).

CONTACTS & TERMINALS: Q contact material: Copper, silver plated. See page G-81 for additional contact materials.

SWITCH SUPPORT TERMINALS: Brass, tin plated

(not electrically connected).

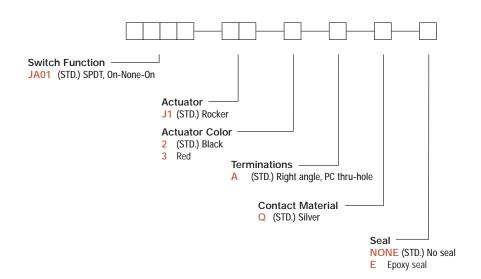
CONTACT SPRING: Music wire or stainless steel.

TERMINAL SEAL: Epoxy.

NOTE: Specifications and materials listed above are for standard switches. For information on specific and custom switches, consult Customer Service Center.

Build-A-Switch

To order, simply select desired option from each category and place in the appropriate box. Available options are shown and described on pages G-80 and G-81. For additional options not shown in catalog, consult Customer Service Center.

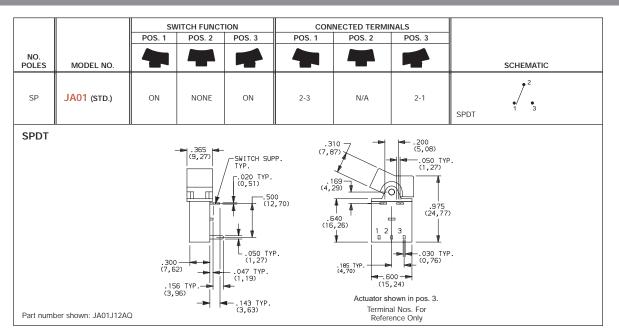






Dimensions are shown: IN (mm) Dimensions subject to change

SWITCH FUNCTION ____

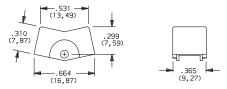


MOM. = MOMENTARY

Contact makes on opposite side actuator thrown.

ACTUATOR

(STD.) ROCKER

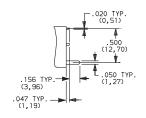


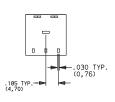
OPTION CODE	ACTUATOR COLOR
2	(STD.) BLACK
3	WHITE


NOTE: Other colors available, consult Customer Service Center.

TERMINATIONS

(STD.) RIGHT ANGLE, PC THRU-HOLE









Third Angle Projection

Dimensions are shown: IN (mm) Dimensions subject to change

Cannon

www.ittcannon.com

C&K JA Series Rocker Switches

CONTACT MATERIAL

OPTIOI CODE		CONTACT AND TERMINAL MATERIAL	RATINGS	
Q (S	STD.)	SILVER ¹	POWER	2 AMPS @ 125 V AC; 1 AMP @ 250 V AC (UL/CSA).

CONTACT MATERIAL/APPLICATION RECOMMENDATIONS - SEE SECTION N.

¹ CONTACTS & TERMINALS: Copper, silver plated.

All models ** with all options when ordered with 'Q' contact material.

SEAL _____

NONE (STD.) NO SEAL

E EPOXY SEAL

Rocker





