Surface Mount WiMAX/LTE Antenna (2660MHz)

AMCA92-2R660G-S1F-T



RoHS / RoHS II Compliant



9.0 x 2.0 x 1.0mm

Moisture Sensitivity Level (MSL) - MSL = 1

FEATURES:

- 2660MHz, Bandwidth ≥200MHz
- Suitable for RoHS compliant reflow
- Gain 3.0dBi (Peak) / 1.0dBi (Average)
- VSWR <2:1
- Small size 9.0 x 2.0 x 1.0mm (0.354 x 0.078 x 0.039 inch)
- Non Ground Mounting type.
- Power Handling 3W Max
- Matched to 50 Ohm

> APPLICATIONS:

- Wireless application LTE Band 38, and WiMax bands.
- User Equipments (UE), e.g. dongles, modems
- User Equipments (EU) covering 2660MHz LTE TDD (Band 38)
- Alternative to larger PCB solution

> STANDARD SPECIFICATIONS

Maximum Ratings

Item	Value		
Operating Temperature Range	-40°C to + 85°C		
Storage Temperature Range	-10°C ~ +40 and RH °C 70% (Max.)		

Electrical Characteristics

Item	Spec				
Frequency	2660MHz				
Bandwidth	≥200 MHz				
Peak Gain	3.0 dBi typ.				
Average Gain	1.0 dBi typ				
VSWR	<2:1				
Impedance	50 Ohm				
Power Capability	3W max				

PART IDENTIFICATION:

AMCA92-2R660G-S1F-T4

Packaging

Blank: Bulk or Cut Tape

T4: T/R 4000pcs per reel



Surface Mount WLAN Antenna (2660MHz)

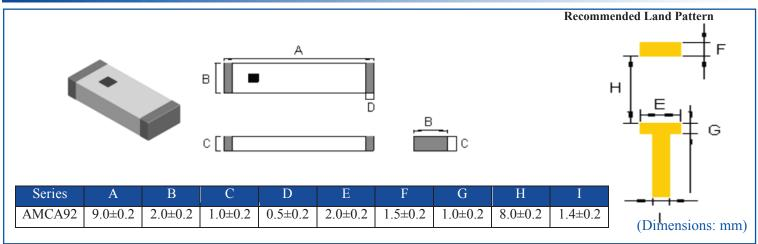
AMCA92-2R660G-S1F-T



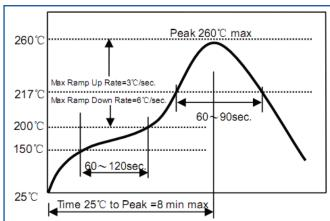


9.0 x 2.0 x 1.0mm

OUTLINE DIMENSIONS:



REFLOW PROFILE:

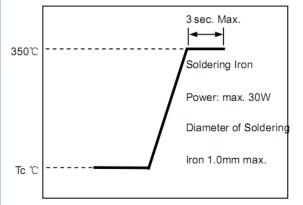


- Preheat condition: 150 ~200 /60~120°C sec.
- Allowed time above 217°C: 60~90sec.
- Max temp: 260°C
- Max time at max temp: 10sec.
- Solder paste: Sn/3.0Ag/0.5Cu
- Allowed Reflow time: 2x max

[Note: The reflow profile in the above table is only for qualification and is not meant to specify board assembly profiles. Actual board assembly profiles must be based on the customer's specific board design, solder paste and process, and should not exceed the parameters as the Reflow profile shows.]

MANUAL SOLDERING

Pre-heating Temperature: 120°C, 60°C ~ 300 sec.



- Iron soldering power: Max.30W.
- Pre-heating: 150 / 60 sec. °C.
- Soldering Tip temperature: 350 Max. °C.
- Soldering time: 3 sec Max.
- Solder paste: Sn/3.0Ag/0.5Cu.
- Max 1 times for iron soldering.
 - Soldering Temperature: 340°C±5°C, 5sec max per each terminal.

[Note: Take care not to apply the tip of the soldering iron to the terminal electrodes.]



5101 Hidden Creek Lane Spicewood TX 78669 Phone: 512-371-6159 | Fax: 512-351-8858 For terms and conditions of sale visit: www.abracon.com REVISED: 05.17.2017

ABRACON IS ISO9001-2008 CERTIFIED

Surface Mount WLAN Antenna (2660MHz)

AMCA92-2R660G-S1F-T

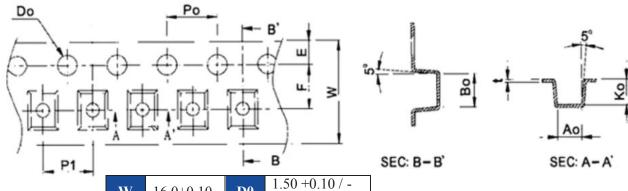




9.0 x 2.0 x 1.0mm

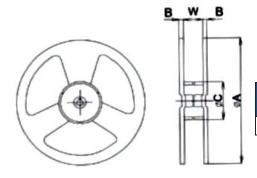
TAPE & REEL:

Packaging: 4000 Units per reel



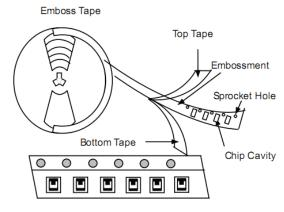
W	16.0±0.10	D0	1.50 +0.10 / - 0.0
P1	8.0±0.10	PO	4.0±0.10
E	1.75±0.10	K0	1.40±0.10
F	7.50±0.15	A0	2.30±0.10
B0	9.30±0.10	t	0.3±0.05

Reel Dimensions



Туре	Spec	Dime nsio ns				
		A	W	C	В	
AMCA92	13"*16mm	330±1	16.5±0.2	100±0.5	2.3±0.2	

Mounting Direction of Tape on Reel



Note: The sprocket holes are to the right as the tape is pulled toward the user.

(Dimensions: mm)

ATTENTION: Abracon Corporation's products are COTS – Commercial-Off-The-Shelf products; suitable for Commercial, Industrial and, where designated, Automotive Applications. Abracon's products are not specifically designed for Military, Aviation, Aerospace, Life-dependant Medical applications or any application requiring high reliability where component failure could result in loss of life and/or property. For applications requiring high reliability and/or presenting an extreme operating environment, written consent and authorization from Abracon Corporation is required. Please contact Abracon Corporation for more information.



CERTIFIED