YM Series **4 Tumbler Miniature Switchlocks**

Features/Benefits

- Snap-together assembly allows for pre-wiring of switch
- Wire lead terminations available
- 4 Tumbler lock with positive detent

Typical Applications

- Cable TV connectors
- Automotive accessories
- **Computers**





Models Available

Specifications

CONTACT RATING: Q contact material: 4 AMPS @ 125 V AC or 28 V DC; 2 AMPS @ 250 V AC (UL/CSA). 4 AMPS @ 125 V AC, 2 AMPS @ 250 V AC, T65, class 1 (VDE). See page L-17 for

ELECTRICAL LIFE: 10,000 make-and-break cycles at full load. CONTACT RESISTANCE: Below 10 m Ω typ. initial @

2-4 V DC, 100 mA.

INSULATION RESISTANCE: $10^9 \Omega$ min.

DIELECTRIC STRENGTH: 1,000 Vrms min. @ sea level.

INDEXING: 90°:2 positions.

Materials

LOCK: Zinc alloy with stainless steel facing. 4 tumbler single bitted lock with integral detent mechanism.

KEYS: Two nickel plated brass keys with code number. SWITCH HOUSING: 6/6 Nylon (UL 94V-2).

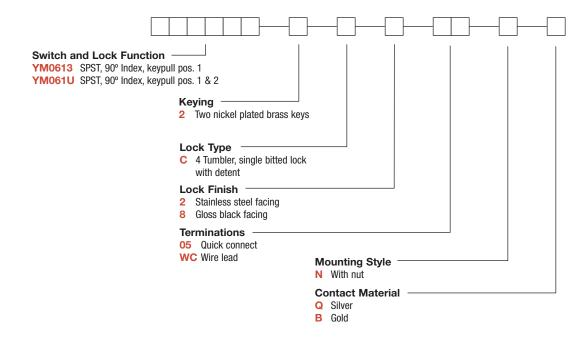
CONTACTS & TERMINALS: Q contact material: Copper, silver plated. See page L-17 for additional contact materials. MOUNTING NUT: Brass, bright zinc plated.

NOTE: Any models supplied with Q or B contact material are RoHS compliant.

NOTE: Specifications and materials listed above are for switchlocks with standard options. For information on specific and custom switchlocks, consult Customer Service Center.

Build-A-Switch

To order, simply select desired option from each category and place in the appropriate box. Available options are shown and described on pages L-16 and L-17. For additional options not shown in catalog, consult Customer Service Center.











YM Series

4 Tumbler Miniature Switchlocks

SWITCH AND LOCK FUNCTION 000000

		SWITCH F	UNCTION						
NO. POLES	MODEL NO.	POS. 1	POS. 2	KEY PULL POSITIONS	LOCK CONFIGURATION	INDEXING	SCHEMATIC		
SP	YM0613	OFF	ON	Position 1	POS. 1	90°	•		
	YM061U			Positions 1& 2	POS. 1				
SPST 2.458 (62, 43)									
	POS.1	592 DIA (15,04 ø)	.202 <u> </u>	1.336					
		P0S.2	1234	.270 TYP					
Part number	er shown: YM061	13C205NQ	M12 × 1.2 (MOUNTING NUT	25 6g THD. — INCLUDED)	(6.86) .110	× .032—/ 9)×(0,79)			

All models

c Nus with all options when ordered with 'Q' contact material.

LEGEND

= Detent Positions (90°)

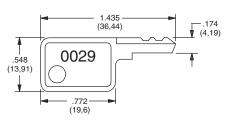
lacktriangle = Key pull possible in these positions

= Stop Positions



TWO NICKEL PLATED BRASS KEYS

STAINLESS STEEL FACING

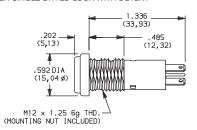


Key part number: 960B10029

NOTE: All orders keyed alike with code number on key. For more than one key code, replacement keys, or other special features, consult Customer Service Center

LOCK TYPE

4 TUMBLER SINGLE BITTED LOCK WITH DETENT



LOCK FINISH

GLOSS BLACK FACING







Switchlock

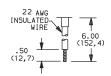


Dimensions are shown: Inch (mm)

Third Angle

WC

WIRE LEAD

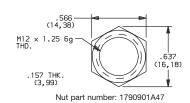


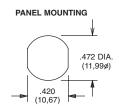
Black wire standard, other colors and lengths available, consult Customer Service Center. UL style 1015.

MOUNTING STYLE

TERMINATIONS ---

WITH NUT





Panel thickness: .300 (7,62) max.

CONTACT MATERIAL

OPTION CODE	RoHS COMPLIANT*	RoHS COMPATIBLE*	CONTACT AND TERMINAL MATERIAL		RATING
Q	YES	YES	SILVER 2	POWER	4 AMPS @ 125 V AC or 28 V DC; 2 AMPS @ 250 AC V AC (UL/CSA).
В	YES	YES	GOLD 1	LOW LEVEL/DRY CIRCUIT	0.4 VA MAX. @ 20 V AC or DC MAX.

* Note: See Technical Data section of this catalog for RoHS compliant and compatible definitions and specifications.



All models c with all options when ordered with 'Q' contact material.

AVAILABLE HARDWARE



Key Code: 0029 PART NO. (ONE KEY) 960B10029

Material: Brass Finish: Nickel plate





Third Angle Projection

Dimensions are shown: Inch (mm) Specifications and dimensions subject to change

