



- 6.3 x 6.3 mm footprint
- Multiple heights
- Ground pin option

Typical Applications

- Metering
- White goods
- Home and garden equipment



Specification

FUNCTION: Momentary action

CONTACT ARRANGEMENT: 1 make contact = SPST N.O.

TERMINALS: G type for SMT

Mechanical

TRAVEL:

0.20 mm \pm 0.15 mm for 160 &250 gf 0.30 mm \pm 0.15 mm for 320 gf OPERATING LIFE: 100,000 cycles

OPERATION FORCE:

160 gf ±50 gf blue actuator 250 gf ±50 gf red actuator 320 gf ±80 gf black actuator

Packaging

Switches in reels of 1,500 pieces. Dimensions of reels according to EIA 481B External diameter 330 mm

Electrical

MAXIMUM VOLTAGE: 12 VDC
MAXIMUM CURRENT DC: 50 mA
DIELECTRIC STRENGTH: 250 VA C (1mn)
CONTACT RESISTANCE: 100 m O

CONTACT RESISTANCE: 100 m Ω INSULATION RESISTANCE: \geq 100 M Ω

BOUNCE TIME: < 5 ms

Environmental

OPERATING TEMPERATURE: -20°C to 85°C

Process

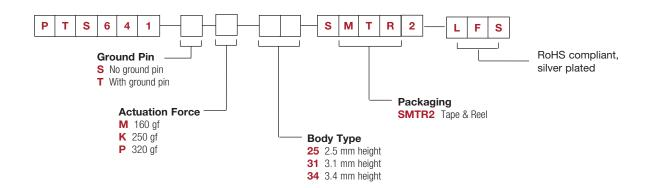
SOLDERING: This component is suited to the following methods: Infrared Reflow Soldering in accordance with IEC61760-1

NOTE: Specifications listed above are for switches with standard options.

For information on specific and custom switches, consult Customer Service Center.

How To Order

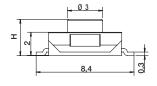
Our easy build-a-switch concept allows you to mix and match options to create the switch you need. To order, select desired option from each category and and place it in the appropriate box.



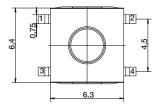


PTS641 Series SMT Top Actuated Switches

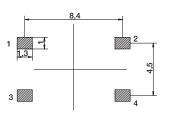
NO GROUND PIN H = 2.5, 3.1, or 3.4 mm





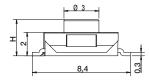


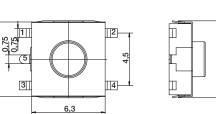




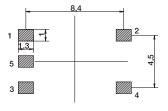
RECOMMENDED PCB LAYOUT

GROUND PIN H = 2.5, 3.1, or 3.4 mm









RECOMMENDED PCB LAYOUT



B-97