

date 08/21/2012

page 1 of 4

SERIES: EMSA 5W USB **DESCRIPTION:** AC-DC POWER SUPPLY

FEATURES

- up to 5 W power
- universal input (90~264 Vac)
- interchangeable AC blades
- integrated USB connector
- single regulated output from 5~15 V
- over voltage and short circuit protections
- UL/cUL, TUV, RCM safety approvals
- level V efficiency
- custom designs available











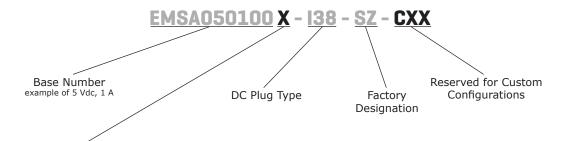




MODEL	output voltage	output current	output power	ripple and noise¹	efficiency level
		max	max	max	
	(Vdc)	(A)	(W)	(mVp-p)	
EMSA050100	5	1	5	150	V

Notes: 1. At full load, $100 \sim 240$ Vac input, 20 MHz bandwidth oscilloscope, each output terminated with $10 \, \mu F$ aluminum electrolytic and $0.1 \, \mu F$ ceramic capacitors.

PART NUMBER KEY



Blades:

"blank" = North American, European, United Kingdom, and Australian blades included

N = North American blade included

E = European blade included

B = United Kingdom blade included

A = Australian blade included

K = No blades included

INPUT

parameter	conditions/description	min	typ	max	units
voltage		90		264	Vac
frequency		47		63	Hz
current				0.2	A RMS
inrush current	at 115 Vac, cool start at 230 Vac, cool start			15 30	A A
no load power consumption				0.3	W

OUTPUT

parameter	conditions/description	min	typ	max	units
line regulation			±1		%
load regulation			±5		%

PROTECTION

parameter	conditions/description
over voltage protection	output voltage clamped by internal protection zener
short circuit protection	output shut down and auto restart

SAFETY & COMPLIANCE

parameter	conditions/description	min	typ	max	units
isolation voltage	input to output at 10 mA for 1 minute			3,000 4,242	Vac Vdc
isolation resistance	input to output at 500 Vdc	100			ΜΩ
safety approvals	UL/cUL, EN 60950-1/IEC 60950-1, RCM, CE				
EMI/EMC	FCC Class B, EN 55022 Class B, EN 55024, CIS	PR 22, EN 61000-	3-(2,3), IEC	61000-4-(2,3,	4,5,6,8,11)
leakage current				0.25	mA
RoHS compliant	yes				

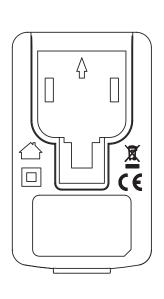
ENVIRONMENTAL

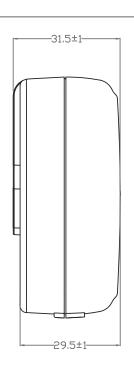
parameter	conditions/description	min	typ	max	units
operating temperature		0		40	°C
storage temperature		-20		70	°C
operating humidity		20		80	%
storage humidity		10		90	%

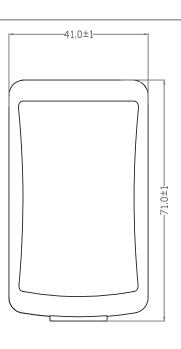
parameterconditions/descriptionmintypmaxunitsdimensions2.453 x 1.055 x 2.453 (62.3 x 26.8 x 42 mm)inchinput plugmulti-blade (US, UK, Europe, Australia)

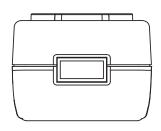
MECHANICAL DRAWING

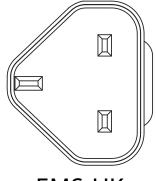
units: mm

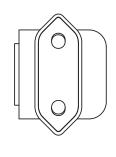


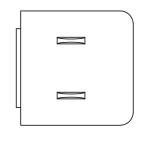















EMS-UK EMS-EU

EMS-US

EMS-AU

REVISION HISTORY

rev.	description	date
1.0	initial release	08/15/2011
1.01	new template applied	01/12/2012
1.02	V-Infinity branding removed, safety and EMI/EMC data updated	08/21/2012

The revision history provided is for informational purposes only and is believed to be accurate.



Headquarters 20050 SW 112th Ave. Tualatin, OR 97062 800.275.4899

Fax 503.612.2383 cui.com techsupport@cui.com

This device complies with part 15 of the FCC Rules. Operation is subject to the following two conditions:

- (1) This device may not cause harmful interference, and
- (2) this device must accept any interference received, including interference that may cause undesired operation.

CUI offers a one (1) year limited warranty. Complete warranty information is listed on our website.

CUI reserves the right to make changes to the product at any time without notice. Information provided by CUI is believed to be accurate and reliable. However, no responsibility is assumed by CUI for its use, nor for any infringements of patents or other rights of third parties which may result from its use.

CUI products are not authorized or warranted for use as critical components in equipment that requires an extremely high level of reliability. A critical component is any component of a life support device or system whose failure to perform can be reasonably expected to cause the failure of the life support device or system, or to affect its safety or effectiveness.