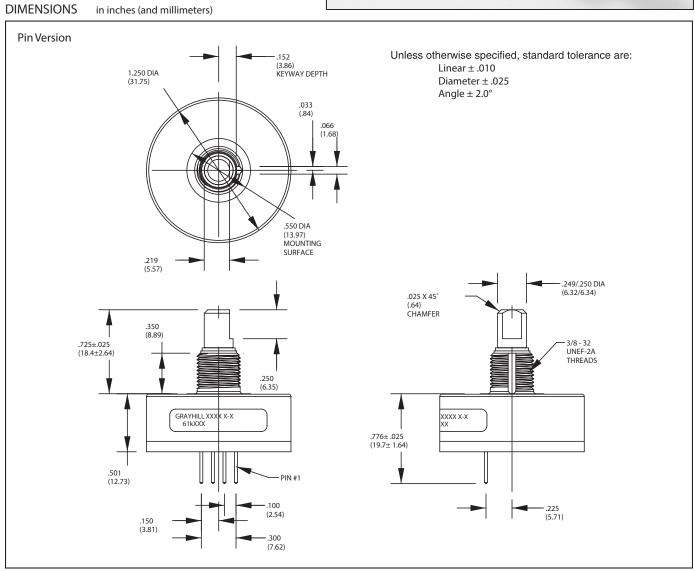


# SERIES 61K High Resolution, 4-Pin

## **FEATURES**

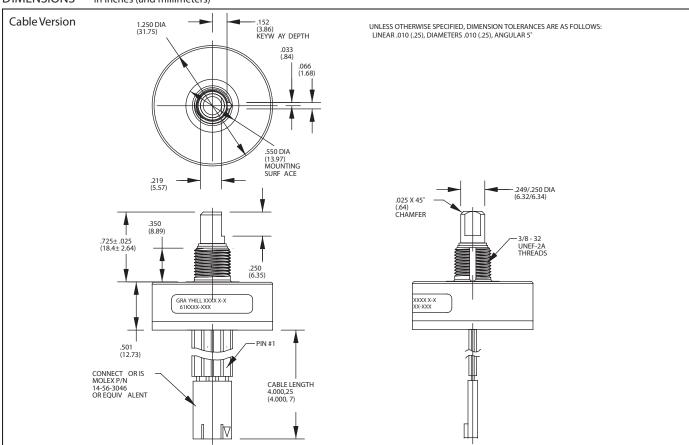
- 25, 32, 50, 64, 100, 128 and 256 Cycles per Revolution Available
- Sealed Version Available
- Rugged Construction
- Cable or Pin Versions
- 10 Million Rotational Life Cycles
- 300 RPM Shaft Rotation



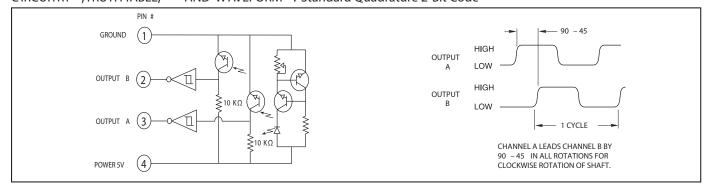




## DIMENSIONS in inches (and millimeters)



# CIRCUITRY ,TRUTHTABLE, AND WAVEFORM : Standard Quadrature 2-Bit Code



## **SPECIFICATIONS**

**Electrical Ratings** 

**Operating Voltage:** 5.0 ±.25 Vdc **Supply Current:** 30 mA maximum at 5 Vdc

Logic Output Characteristics:
Output Type: Open collector with
integrated Schmitt Trigger and 10K ohms pullup resistor Maximum Sink Current: 16 mA

at .40 volts

**Power Consumption:** 150 mW maximum Optical RiseTime: 500 nS typical Optical FallTime: 16 nS typical

### **Mechanical Ratings**

Mechanical Life: 10 million revolutions
Time Life: Guaranteed for 10 years of continuous
operation (calculated from emitter degradation
data)

Mounting Torque: 20 in-lbs maximum Shaft Push Out Force: 100 lbs Terminal Strength: 5 lbs terminal pull-out

force minimum

**Solderability:** 95% free of pin holes and voids **Operating Torque:** 1.5 in-oz maximum (no

detents) for unsealed versions

### **Environmental Ratings**

Operating Temperature Range: -40°C to 85°C Storage Temperature Range: -55°C to 100°C Relative Humidity: 90-95% at 40°C for 96 hours Vibration Resistance: Harmonic motion with amplitude of 15g, within a varied 10 to 2000 Hz frequency for 12 hours per MIL-STD-202, Method 204

**Mechanical Shock:** Test 1:100g for 6 mS, half-sine wave with velocity change of 12.3 ft/s. Test 2: 100g for 6 mS, sawtooth wave with velocity change of 9.7 ft/s.

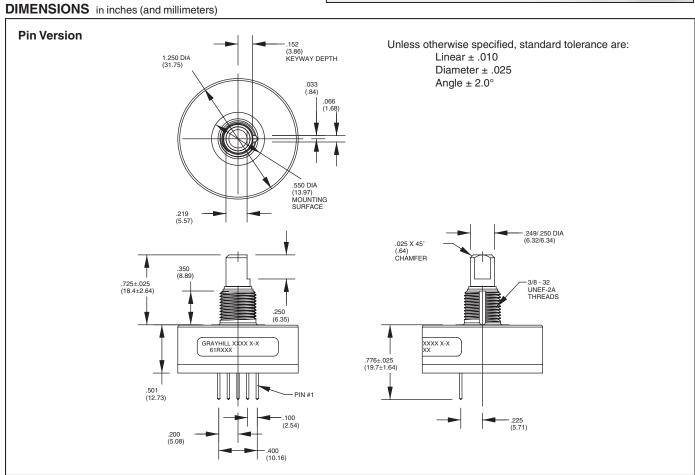


# SERIES 61R High Resolution, 5-Pin (Polarized Connection)

## **FEATURES**

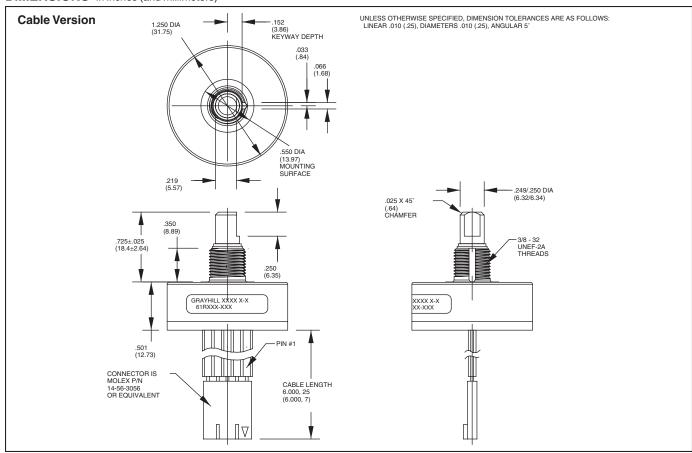
- 25, 32, 50, 64, 100, 128 and 256
   Cycles per Revolution Available
- Sealed Version Available
- Rugged Construction
- Cable or Pin Version
- 10 Million Rotational Cycles
- 300 RPM Shaft Rotation
- Index Pulse Available



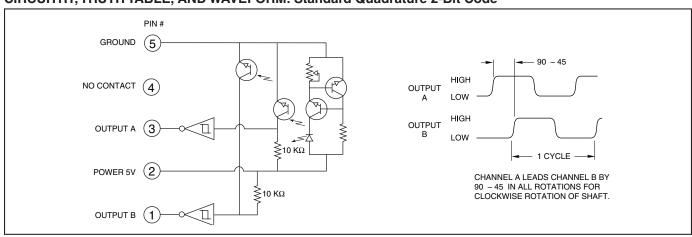




## **DIMENSIONS** in inches (and millimeters)



## CIRCUITRY, TRUTH TABLE, AND WAVEFORM: Standard Quadrature 2-Bit Code



### **SPECIFICATIONS**

**Electrical Ratings** 

Operating Voltage: 5.0 ±.25 Vdc

Supply Current: 30 mA maximum at 5 Vdc

**Logic Output Characteristics:** 

Output Type: Open collector with integrated Schmitt Trigger and 10K ohms pull-up resistor Maximum Sink Current: 16 mA at .40 volts Power Consumption: 150 mW maximum

Optical Rise Time: 500 nS typical Optical Fall Time: 16 nS typical

### **Mechanical Ratings**

Mechanical Life: 10 million revolutions

Time Life: Guaranteed for 10 years of continuous operation (calculated from emitter degradation data)

**Mounting Torque:** 20 in-lbs maximum **Shaft Push Out Force:** 100 lbs

**Terminal Strength:** 5 lbs terminal pull-out force

**Solderability:** 95% free of pin holes and voids **Operating Torque:** 1.5 in-oz maximum (no detents) for unsealed versions

#### **Environmental Ratings**

Operating Temperature Range: -40°C to 85°C Storage Temperature Range: -55°C to 100°C Relative Humidity: 90-95% at 40°C for 96 hours Vibration Resistance: Harmonic motion with amplitude of 15g, within a varied 10 to 2000 Hz frequency for 12 hours per MIL-STD-202, Method 204

**Shock Resistance:** Test 1: 100g for 6 mS, halfsine wave with velocity change of 12.3 ft/s. Test 2: 100g for 6 mS, sawtooth wave with velocity change of 9.7 ft/s.



### **Materials and Finishes**

Bushing: Aluminum Code Housing: Zytel FR-50 Shaft: Stainless steel

Retaining Ring: Stainless steel

Code Rotor and Aperture: Chemically etched

stainless steel/electroformed nickel

**Printed Circuit Board:** NEMA Grade FR-4. Five microinches minimum gold over 100 microinches minimum nickel over copper

Optical Barrier: Polyphenylene sulfide, 94

V-0

Backplate: Polyester

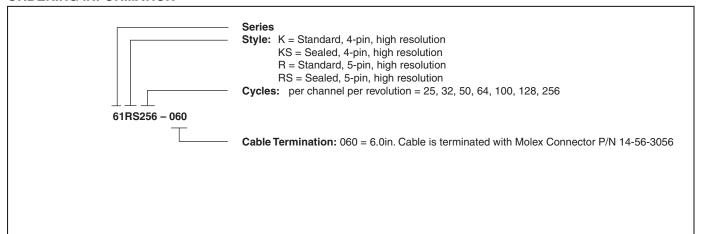
**Header:** Phosphor bronze, 200 microinches tin over 50 microinches nickel (pin version only) **Infrared Emitter:** Gallium aluminum arsenide

Photo IC: Planar silicon

Cable: 26 AWG, stranded/tinned wire, PVC coated on .100 (2,54) centers (cable version

only

## **ORDERING INFORMATION**



Available from your local Grayhill Distributor. For prices and discounts, contact a local Sales Office, an authorized local Dstributor or Grayhill.

## **ACCESSORIES**

#### **Non-Turn Washer**

The Series 61 bushing is 3/8 inches in diameter and has a non-turn keyway to prevent rotation of the switch body when the panel is cut to fit. Another way to keep the switch from turning is to use a non-turn washer. The washer is cadmiumplated brass.

Part number: 12C1087-1

Part number: SHH694-11, 302-2B stainless

steel, no plating

#### **Shaft and Panel Seal**

For shaft and panel seal version, the shaft is sealed by an o-ring inside the bushing. The panel is sealed by a flat gasket .045" thick at the base of the bushing. The panel seals will increase the behind panel dimension by .020" to .040", when the switch is mounted. The panel seal is silicon rubber.

### **DIMENSIONS** In inches (and millimeters)

