

InWave Series Antenna IN800/5900-5

Innovative **Technology** for a **Connected** World



MULTI-BAND OPERATION INWAVE SERIES ANTENNA

The multi-band InWave Series of indoor omnidirectional antenna systems offered by Laird Technologies are designed for in-building transmission of cellular telephone and wireless LAN signals. Because of the multi-band design, a single antenna can be used to service the building occupant's total wireless needs. The antennas are constructed of UL94-V0 white ABS plastic. The low profile attractive styling blends well in almost any office or home environment. Mounting is simplified with a single hole mount design to easily mount to drop ceilings or fixed ceilings. The antenna comes with a bulkhead N Female connector standard which is long enough to mount thru a max 1" thick ceiling.

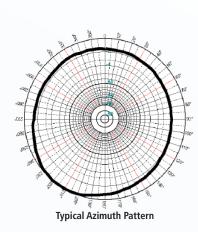
FEATURES **V**ROHS

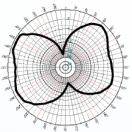
- High gain omnidirectional indoor antenna
- Operates simultaneously on Cell, GSM, PCS, Wimax, and ISM
- Attractive housing ; UL listed materials
- Surface mount in drop ceiling or solid ceiling
- Vertical polarization
- Type N female connector

ANTENNA PATTERNS

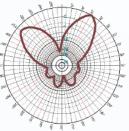
MARKETS

- 806 960MHz CELL/GSM
- 1710-1990MHz DCS/PCS/GSM
- 2300-2700MHz ISM (BT) & Wimax
- 3300-3800MHz Wimax
- 5150-5850MHz ISM

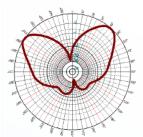





Elevation Pattern 806-960 MHz



Elevation Pattern 2300-2700 MHz



Elevation Pattern 1710-1990 MHz



Elevation Pattern 5100-5850 MHz

global solutions: local support...

Americas: +1.847 839.6907 IAS-AmericasEastSales@lairdtech.com

Europe: +1.32.80.7866.12 IAS-EUSales@lairdtech.com

Asia: +1.65.6.243.8022 IAS-AsiaSales@lairdtech.com

www.lairdtech.com



InWave Series Antenna IN800/5900-5

Innovative **Technology** for a **Connected** World

SPECIFICATIONS

SPECIFICATIONS
806-5850 MHz
2.2 dBi
2.2 dBi
5 dBi
3.5 dBi
3.5 dBi
1.8:1
50 ohm
50 watts
-10° to +70°C (14° to +158°F)
5/8″ (16 mm)
13oz (369 grams)
7.25" x 4.25" (184 x 108 mm)
ABS

SYSTEM ORDERING

IN800/5900-5

Multi-Band Indoor Antenna

NOTES

• All shipments F.O.B. Schaumburg, IL 60173

ANT-DS-IN800-5900 0909

Any information furnished by Laird Technologies, Inc. and its agents is believed to be accurate and reliable. All specifications are subject to change without notice. Responsibility for the use and application of Laird Technologies materials rests with the end user, since Laird Technologies and its agents cannot be aware of all potential uses. Laird Technologies materials rests with the end user, since Laird Technologies materials uses. Laird Technologies materials are subject to consequential dueses. Laird Technologies materials rests with the end user, since Laird Technologies materials rests. Technologies materials rests with the end user, since Laird Technologies materials are subject to consequential duese. Laird Technologies shall not be laird ber indicated and avages of any kind. All Laird Technologies materials are subject to the transfer demonstrations of sale in effect from time to time, a copy of which will be furnished upon request. COpyright 2009 Laird Technologies, Inc. All Rights Reserved. Laird, Laird Technologies, Logo, and other marks are trade marks or registered trade marks of Laird Technologies, non- an affiliate company thereof. Other product or service names may be the property of third parties. Nothing herein provides a license under any Laird Fechnologies or any third party intellectual property infjits.