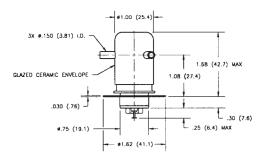
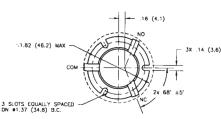


KC Series Make & Break Load Switching — 15 kV Relays

KC-14





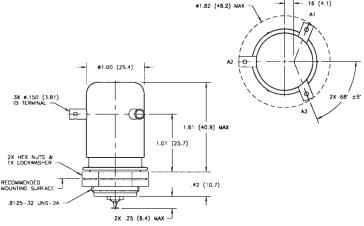


KC-18

Product Facts for KC-14 and KC-18

- Specifically designed for load switching applications
- Can power switch and isolate loads
- Replaces KILOVAC KC-8 and KC-12
- Meets requirements of MIL-R-83725





Product Specifications for KC-14 and KC-18

 $\begin{array}{c} \textbf{Contact Arrangement} \longrightarrow \text{SPDT} \\ \textbf{Contact Form} \longrightarrow \mathbb{C} \end{array}$

Test Voltage, DC or 60 Hz (Peak) — 17 kV

Rated Operating Voltage (Peak) - DC or 60 Hz — 15 kV

DC or 60 Hz — 15 kV

Continuous Carry Current, Max. —
DC or 60 Hz — 30 A

Ocil Hi-Pot (Vrms, 60 Hz) — 500 A

Contact Capacitance -

Between Open Contacts — 0.5 pF Open Contacts to Ground — 1 pF

Contact Resistance, Max. — 0.025 ohm

Operate Time, Max. — 15 ms **Release Time, Max.** — 9 ms

For factory-direct application assistance, dial 800-253-4560, ext. 2055, or 805-220-2055.

Shock, **11ms**, **1/2 Sine (Peak)** — 50 g

Vibration —

Peak — 10 g (55 to 500 Hz)

Operating Ambient Temperature Range — -55° C to $+125^{\circ}$ C

Mechanical Life — 1 million cycles Weight, Nominal — 85 g (3 oz.)

*Hot Switching, Resistive Load Life

Voltage	Current	Load Life Operations
330 Vdc	17 Amps	10,000
330 Vdc	5 Amps	100,000
5,000 Vdc	2 Amps	100,000
10,000 Vdc	1 Amps	50,000

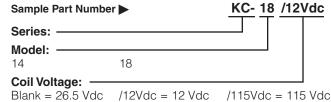
^{*}Ratings are for normally open contacts only. No testing has been performed on normally closed contacts.

Coil Data

Volts, Nominal DC	12 V	26.5 V	115 V
Pickup, Max.	8 Vdc	16 Vdc	80 Vdc
Dropout	.5-5 Vdc	1-10 Vdc	5-50 Vdc
Coil Resistance (±10%)	48 Ω	180 Ω	2900 Ω

Ratings listed are for 25°C, sea level conditions

Ordering Information



7-73