Model 68

#### **Features:**

- 3/8" square
- Cermet





### Electrical

Standard Resistance Range	10 Ohms to 2 Megohms
Standard Resistance Tolerance	±10% (<100 Ohms = ±20%)
Input Voltage	200 Vdc Max. or rms not to exceed power rating
Slider Current	100 mA Max. or within rated power, whichever is less
Power Rating	0.5 Watts at 85°C derating to 0 at 125°C
End Resistance	2 Ohms Max.
Actual Electrical Travel	20 turns nominal
Dielectric Strength	900 Vrms
Insulation Resistance	1,000 Megohms Min.
Resolution	Essentially infinite
Contact Resistance Variation	1% or 1 Ohm Max., whichever is greater

### Environmental

85°C Fluorinert® (No Leaks)
$\pm 100 \text{ ppm/°C}$ (<100 Ohms = $\pm 250 \text{ ppm/°C}$ )
-55°C to +125°C
Five cycles -55°C to +125°C (1% ΔRT, 1% ΔVR)
Ten 24 hour cycles (1% ART, IR 1,000 Megohms Min.)
6 ms sawtooth, 100 G's (1% ΔRT, 1% ΔVR)
20 G's, 10 to 2,000 Hz (1% ΔRT, 1% ΔVR)
250 hours at 125°C (2% ΔRT, 2% ΔVR)
200 cycles (3% ΔRT)
1,000 hours at 70°C & 0.5 Watts (2% ΔRT)
260°C for 10 sec. (1% ΔRT)

General Note

TT Electronics reserves the right to make changes in product specification without notice or liability. All information is subject to TT Electronics' own data and is considered accurate at time of going to print.

## Model 68

#### Mechanical

Mechanical Stops	Clutch action, both ends
Torque, Starting	5 ozin. Max. (0.035 N-m)
Weight	0.04 oz. nominal (1.1 grams)

#### **Packaging Information**

Standard (no code): Boxes. Capacity = 100 units for 68W. 50 units for all other pin styles.

Option (TR code, available for 68W & 68X only): Tape & Reel. All units oriented with #1 pin to the right of the direction of feed.

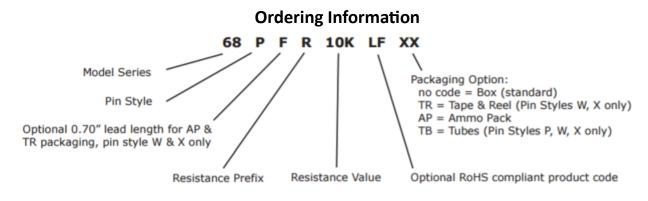
Таре	Width =	18 mm
	Sprocket =	Single hole, 0.050" spacing
	Capacity =	1,000 units
	Seat plane to centerline of sprocket hole =	0.71" (18 mm)
Reel	Diameter =	14" (363 mm)

Option (AP code, available for 68W & 68X only): Ammo Pack. All units oriented with #1 pin to the right of the direction of feed.

Ammo	Tape Fold =	12" (305 mm)
	Box =	1.8" x 13" x 10"
	(46	mm x 330 mm x 254 mn

Option (TB code): Tu	ubes.	All units oriented with	h #1 pin to same side.	Tube capacity = 50 units.
----------------------	-------	-------------------------	------------------------	---------------------------

	Pin Style	P	w	X
Dimensions	Width =	0.57"	0.33"	0.33"
	Height =	0.66"	0.90"	0.90"
	Length =	20.9"	20.4"	24.4"



General Note

TT Electronics reserves the right to make changes in product specification without notice or liability. All information is subject to TT Electronics' own data and is considered accurate at time of going to print.

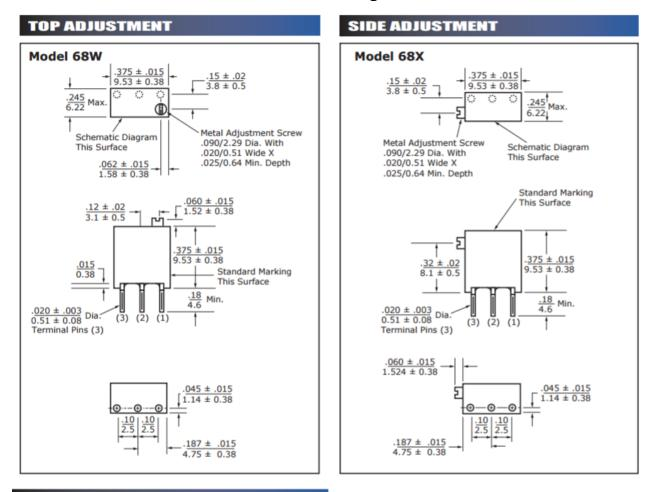
TT Electronics | BI Technologies 4200 Bonita Place, Fullerton, CA USA 92835-1053 |Ph: +1 714-447-2300 www.ttelectronics.com | sensors@ttelectronics.com



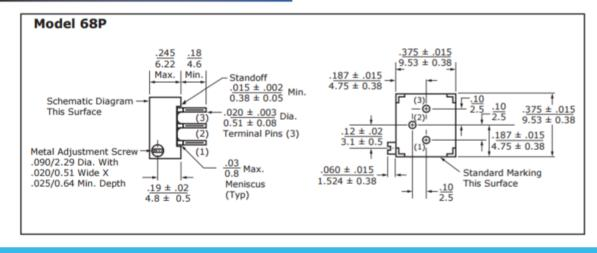
## Model 68



**Outline Drawings** 



#### SIDE ADJUSTMENT



General Note

TT Electronics reserves the right to make changes in product specification without notice or liability. All information is subject to TT Electronics' own data and is considered accurate at time of going to print.

TT Electronics | BI Technologies 4200 Bonita Place, Fullerton, CA USA 92835-1053 |Ph: +1 714-447-2300 www.ttelectronics.com | sensors@ttelectronics.com

Model 68



### **Circuit Diagram**

### **Standard Resistance Values**

10	200	5K	50K	500K
20	500	10K	100K	1Meg
50	1K	20K	200K	2Meg
100	2K	25K	250K	

General Note

TT Electronics reserves the right to make changes in product specification without notice or liability. All information is subject to TT Electronics' own data and is considered accurate at time of going to print.

TT Electronics | BI Technologies 4200 Bonita Place, Fullerton, CA USA 92835-1053 |Ph: +1 714-447-2300 www.ttelectronics.com | sensors@ttelectronics.com